Egypt. Acad. J. Biolog. Sci., 5(3): 113 -119 (2012)

Email: egyptianacademic@yahoo.com

ISSN: 1687-8809 Received: 15/5 /2012 www.eajbs.eg.net

Effect of different compounds on Icerya seychellarum (Hemiptera: Monophlebidae) and Rodalia cardinalis (Coleoptera: Coccinellidae) on mango leaves under laboratory conditions

A. Entomology

Mangoud, A. A. H.<sup>1</sup>; Salem, M. A.<sup>2</sup> and Abd El-Aziz, M. A.<sup>1</sup>

- 1- Plant Protection Research Institute, Agricultural Research Center, Dokki, Giza, Egypt.
- 2- Plant Protection Department, Faculty of Agriculture, Ain-Shams University, Egypt.

#### **ABSTRACT**

The relative toxicity of different compounds against the seychellarum mealybug, *Icerva sevchellarum* (Westwood) (Hemiptera: Monophlebidae) and the vedalia beetle. Rodalia cardinalis (Mulsant) (Coleoptera: Coccinellidae) were studied on mango leaves under laboratory conditions. The obtained data indicated that different compounds (Biofly, NeemAzal and Super Mesrona oil) gave medium effects on nymphs, and adult females of *I. seychellarum* and immature and mature stages of their predator R.cardinalis, compared with Malathion which gave highly effects on the mealybug and its predator using direct exposure technique.

**Keywords**: *Icerya seychellarum*, *Rodalia cardinalis*, mango leaves.

#### INTRODUCTION

The mealybug, *Icerya seychellarum* (Westwood) (Hemiptera: Margarodidae) infests different parts (leaves, branches and fruits) of mango trees (Mangifera indica L.). The female lays a large number of eggs (600-800 eggs/female) in an ovisac made of wax secreted from wax gland lays on the lower side of I. seychellarum. The mealybug is usually found in clusters on branches and leaves; it also feeds on the sap sucked from the host plant tissues. As this sap contains only a very low concentration of protein, the insect sucks a great amount of sap from which it obtains the amount of protein sufficient for its growth and egg development. The high number of insects, attacking leaves, branches and fruits of the tree results in a great loss of sap, thus leading to defoliation, dryness and reduction of the tree vitality. In addition, the mealybugs secrete honeydew, which offers a suitable medium for the growth of fungus (Dreistadt et al., 1994). The vedalia beetle, Rodalia cardinalis (Mulsant) (Coleoptera: Coccinellidae) was introduced to Egypt from Los Angeles during (1890-1892) and in 1922, Willcocks made another attempt to introduce the beetle into Egypt from California. That introduction was succeeded and this beneficial beetle became established and common all over the country (Kamal, 1951).

The present work aimed to study the relative toxicity of different compounds against the seychellarum mealybug, Icerya seychellarum and the vedalia beetle, R. cardinalis on mango leaves under laboratory conditions.

#### MATERIALS AND METHODS

1. Relative toxicity of different compounds against the seychellarum mealybug, I. seychellarum and their predator the vedalia beetle, R. cardinalis:

The experimental insects of the sevchellarum mealybug, *I. sevchellarum* used in the present investigation were the, nymphs, and adult females, also, the experimental predator of the predator the vedalia beetle, *R. cardinalis* used in the present investigation were the, immature and mature stages. The infested mango leaves were collected from the field and kept in polyethylene bags and transferred to the laboratory few hours before treatment. The laboratory experiments were carried as mentioned above. The method of direct exposure was used throughout the present investigation. Five concentrations of each compound were used; five leaves infested with mealybugs and their predators were dipped in each concentration for five seconds. Leaves were divided into four replicates. Also, five leaves were dipped on clean water and used as untreated check (control). The leaves were transferred to clean wide plastic dishes which then covered with muslin cloth held in position by rubber bands. They were maintained at laboratory temperature about 25±1°C and 65±1% relative humidity in polyethylene bags according to (Zidan *et al.*, 1982). After 24 hours, the dead nymphs, and adult females were counted.

# 2. The following materials were tested:

- a. Biofly, an entomopathogenic fungi (3X 10<sup>7</sup> c.f.u./1ml), containing the fungus *Beauveria bassiana*.
- b. NeemAzal, a botanical extract containing 1% Azadirachtin A (10 g/liter) from the neem tree, *Azadirachta indica* (Meliaceae).
- c. Super Mesrona oil 95% EC, a local mineral oil, containing 95% paraffinic oil w/w and 5% inert ingredients, unsulfonated residue content reached 92%.
- d. Malathion 57% EC, a chemical insecticide of the common name Malathion and the chemical name, O, O-dimethyl-S- (1,2-dicarbethoxyethyl) dithio phosphate.

## 3. Statistical analysis:

In laboratory tests, the mortality percentages were calculated and corrected for natural mortalities by Abbott's formula (1925). The corrected percent mortalities were statistically computed according Finney (1971) and plotted on probit analysis paper. The tested compounds were compared for their efficiency on the mealybugs according to their LC<sub>50</sub>, LC<sub>90</sub> and slopes of the toxicity lines

# RESULTS AND DISCUSSION

1. Relative toxicity of different compounds against the seychellarum mealybug, *Icerya seychellarum* and their predator the vedalia beetle, *R. cardinalis* on mango leaves under laboratory conditions:

Results showed that the potency of different compounds (Biofly, NeemAzal and Super Mesrona oil) compared with Malathion against the nymphs, and adult females of the seychellarum mealybug, *I. seychellarum* and immature and mature stages of their predator the vedalia beetle, *R. cardinalis* using direct exposure technique.

## 1.1 Effect of Biofly, B. bassiana:

Data in Table (1) and Fig. (1) indicated that Biofly gave medium effects on the nymphal and adult stages of *I. seychellarum* (LC<sub>50</sub> and LC<sub>90</sub> 0.6705, 3.5216 against nymphal stages and 0.8165, 4.1417 against adult females, respectively). On the base of the slope of line is useful to know the homogeneity of different stages (nymphs, adult females) of mealybug population and the different stages (mature, immature stages) of predator population, which collected from the field to different compounds. When the population of mealybug or predator is similar in homogeneity or the degree of resistant meaning that the slope is big or increase in regression. Data in Table (1) and Fig. (1) showed that the slope of all stages, (nymphs and adult females) of *I. sey*-

bug, Icer ya seychel laru

*chellarum* population is big (1.7792, 1.8173) this meaning that the insect population is homogeneity in response to Biofly.

Also, results Table (1) and Fig. (1) indicated that Biofly gave medium effects on the immature and mature stages of R. cardinalis (LC<sub>50</sub> and LC<sub>90</sub> 0.7782, 5.0516 against immature stages and 0.841, 6.0646 against immature stages, respectively). Data in Table (1) and Fig. (1) showed that the slope of all stages, (immature and mature stages) of R. cardinalis were (1.5777, 1.4937) this meaning that the insect population is homogeneity in response to Biofly.

Table 1: LC values of Biofly, Beauveria bassiana against the different stages of the seychellarum mea-

Stag	es	$LC_{50}$	$LC_{90}$	Slope
	Nymphs	0.8165	4.1417	1.8173
Icerya seychellarum	Adult females	0.6705	3.5216	1.7792
Rodalia cardinalis	Mature	0.841	6.0646	1.4937
Houana caramans	Immature	0.7782	5.0516	1.5777

*m* and its predator, the Vidalia beetle, *Rodalia cardinalis* on mango leaves using leaf-dipping technique under laboratory conditions.

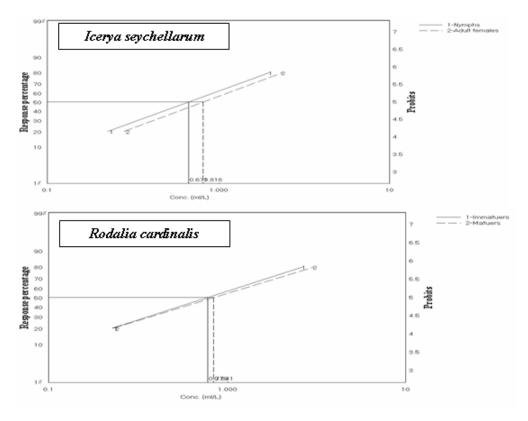


Fig. 1: Toxicity lines of Biofly, *Beauveria bassiana* against the different stages of the seychellarum mealybug, *Icerya seychellarum* and its predator, the Vidalia beetle, *Rodalia cardinalis* on mango leaves using leaf-dipping technique under laboratory conditions.

## 1.1 Effect of NeemAzal, A. indica:

Data in Table (2) and Fig. (2) indicated that NeemAzal gave medium effects on the nymphal and adult stages of *I. seychellarum* (LC<sub>50</sub> and LC<sub>90</sub> 0.8994, 6.0852 against nymphal stages and 0.8915, 11.9979 against adult females, respectively). Also, results in Table (2) and Fig. (2) showed that the slope of all stages, (nymphs and adult females) of *I. seychellarum* population (1.5435, 1.1352) this meaning that the insect

population is homogeneity in response to NeemAzal. Also, results Table (2) and Fig. (2) indicated that Biofly gave medium effects on the immature and mature stages of *R. cardinalis* (LC<sub>50</sub> and LC<sub>90</sub> 0.959, 6.9537 against immature stages and 0.841, 6.0646 against immature stages, respectively). Data in Table (2) and Fig. (2) showed that the slope of all stages, (immature and mature stages) of *R. cardinalis* population (1.5426, 1.4896) this meaning that the insect population is homogeneity in response to NeemAzal.

Table 2: LC values of NeemAzal, Azadirachta indica against the different stages of the seychellarum mealybug, Icerya seychellarum and its predator, the Vidalia beetle, Rodalia cardinalis on mango

leaves using leaf-dipping technique under laboratory conditions.

Stages		$LC_{50}$	$LC_{90}$	Slope
I	Nymphs	0.8994	6.0852	1.5435
Icerya seychellarum	Adult females	0.8915	11.9979	1.1352
Rodalia cardinalis	Mature	0.8595	5.8221	1.5426
Kodana caramans	Immature	0.959	6.9537	1.4896

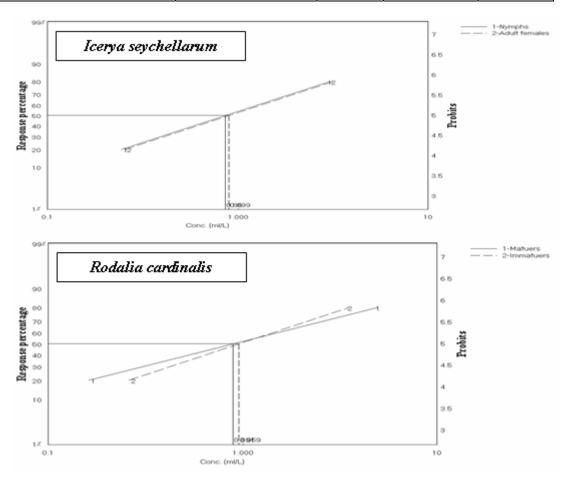


Fig. 2: Toxicity lines of NeemAzal, *Azadirachta indica* against the different stages of the seychellarum mealybug, *Icerya seychellarum* and its predator, the Vidalia beetle, *Rodalia cardinalis* on mango leaves using leaf-dipping technique under laboratory conditions.

## 1.2 Effect of Super Mesrona oil:

Data in Table (3) and Fig. (3) indicated that NeemAzal gave medium effects on the nymphal and adult stages of *I. seychellarum* (LC<sub>50</sub> and LC<sub>90</sub> 11.2451, 35.1153 against nymphal stages and 8.9765, 32.82 against adult females, respectively). Also, results in Table (3) and Fig. (3) showed that the slope of all stages, (nymphs and adult females) of *I. seychellarum* population (2.5915, 2.2763) this meaning that the insect population is homogeneity in response to Super Mesrona oil. Also, results Table (3)

and Fig. (3) indicated that Biofly gave medium effects on the immature and mature stages of *R. cardinalis* (LC<sub>50</sub> and LC<sub>90</sub> 9.5705, 42.0769 against immature stages and 10.0483, 49.812 against immature stages, respectively). Data in Table (3) and Fig. (3) showed that the slope of all stages, (immature and mature stages) of *R. cardinalis* population (1.9928, 1.8434) this meaning that the insect population is homogeneity in response to Super Mesrona oil.

Table 3: LC values of Super Mesrona oil against the different stages of the seychellarum mealybug, *Icerya seychellarum* and its predator, the Vidalia beetle, *Rodalia cardinalis* on mango leaves using leaf-dipping technique under laboratory conditions.

Stages		$LC_{50}$	$LC_{90}$	Slope
Icerya seychellarum	Nymphs	11.2451	35.1153	2.5915
	Adult females	8.9765	32.82	2.2763
Rodalia cardinalis	Mature	10.0483	49.812	1.8434
	Immature	9.5705	42.0769	1.9928

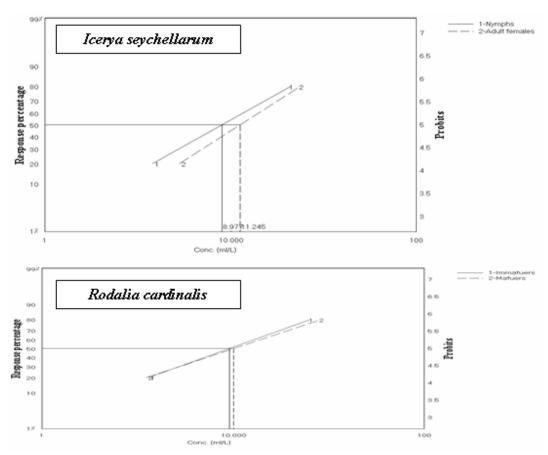


Fig. 3: Toxicity lines of Super Mesrona oil against the different stages of the seychellarum mealybug, *Icerya seychellarum* and its predator, the Vidalia beetle, *Rodalia cardinalis* on mango leaves using leaf-dipping technique under laboratory conditions.

**1.3 Effect of Malathion:** Data in Table (4) and Fig. (4) indicated that Malathion gave highly effects on the nymphal and adult stages of *I. seychellarum* (LC<sub>50</sub> and LC<sub>90</sub> 0.2496, 1.4244 against nymphal stages and 0.1528, 1.4601 against adult females, respectively). Also, results in Table (4) and Fig. (4) showed that the slope of all stages, (nymphs and adult females) of *I. seychellarum* population were (1.6942, 1.3075) this meaning that the insect population is homogeneity in response to Malathion. Also, results Table (4) and Fig. (4) indicated that Malathion gave highly effects on the immature and mature stages of *R. cardinalis* (LC<sub>50</sub> and LC<sub>90</sub> 0.3032, 1.2405 against

immature stages and 0.1528, 1.4601 against immature stages, respectively). Data in Table (4) and Fig. (4) showed that the slope of all stages, (immature and mature stages) of *R. cardinalis* population (2.0948, 2.0948) this meaning that the insect population is homogeneity in response to Malathion.

Table 4: LC values of Malathion against the different stages of the seychellarum mealybug, *Icerya sey-chellarum* and its predator, the Vidalia beetle, *Rodalia cardinalis* on mango leaves using leaf-dipping technique under laboratory conditions.

Stages		$LC_{50}$	$LC_{90}$	Slope
Icerya seychellarum	Nymphs	0.2496	1.4244	1.6942
	Adult females	0.1528	1.4601	1.3075
Rodalia cardinalis	Mature	0.1528	1.4601	1.7728
	Immature	0.3032	1.2405	2.0948

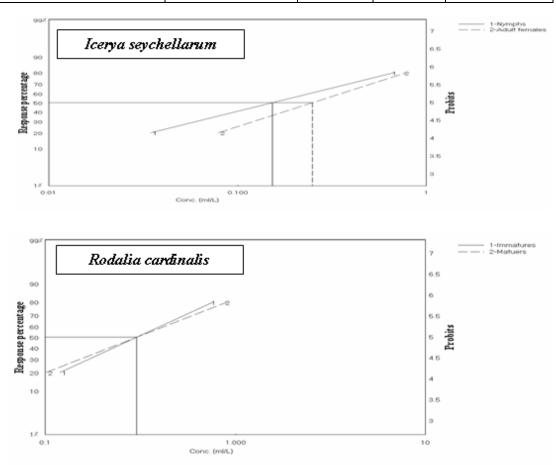


Fig. 4: Toxicity lines of Malathion against the different stages of the seychellarum mealybug, *Icerya seychellarum* and its predator, the Vidalia beetle, *Rodalia cardinalis* on mango leaves using leaf-dipping technique under laboratory conditions.

The obtained data are harmony with those obtained by Mangoud (1994) who stated that profenophos is the most potent insecticide as compared to (diazinon, fenitrothion, formthion, malathion, primiphos-methyl and prothiophos) against all stages, (nymphs, non-ovipositing and ovipositing females) of the seychellarum mealybug, *Icerya seychellarum* using direct exposure technique. Also, Mangoud *et al.* (2007), found Super Misrona oil is come in the first category. Biovar come in the second category, while Bio-Ranza gave the least effect. On the other hand the OP insecticide (Sumithion) gave highly effect against all stages of the seychellarum mealybug, *Icerya seychellarum* on Washingtonian leaves under laboratory conditions.

#### REFERENCES

- Abbott, W. S. (1925): A method of computing the effectiveness of an insecticide. J. Econ. Entomol., 18: 265-267.
- Dreistadt, S. H.; Clark, J. K. and Flint, M. L. (1994): Pests of landscape trees and shrubs: An integrated pest management guide. Oakland: Univ. Calif. Div. Agric. Nat. Res., 3359.
- Finney, D. J. (1971): Probit analysis. Cambridge Univ. Press Cambridge, 33.
- Kamal, M. (1951): Biological control projects in Egypt, with a list of introduced parasites and predators. Bull. Soc. Fouad 1er Entom., 35, 205-220.
- Mangoud, A. A. H. (1994): Toxicological studies on some sucking insects infesting apple trees. M.Sc. Thesis, Fac. Agric., Cairo Univ., Cairo, Egypt, 178 pp.
- Mangoud, A. A. H.; Abd El-Wahid, M. S. and Abd El-Aziz, M. A. (2007): Effect of different bi-control agents on the bambo pit scale, *Bambusaspis bambusae* and the seychellarum mealybug, *Icerya seychellarum* under laboratory conditions. Egypt, J. Agric. Res., 85 (5): 1629-1641.
- Zidan, Z. H.; Helmy, E. I.; Abou-Setta, M. M.; Rawhy, S. H. and Sobeiha, A. K. (1982): Susceptibility of the nymphal stages of the purple scale insect to certain organophosphorous scalicides, with special reference to their residues and in citrus fruits in Egypt. Prof. Egypt's National Conf. Ent., 11: 655-671.

#### **ARABIC SUMMARY**

تأثير بعض المركبات ضد بق السيشيلارم الدقيقي ومفترس الفيداليا علي أوراق المانجو تحت الظروف المعملية

 $^{1}$  أشرف عبد السلام هندي منجود  $^{1}$ ومحمد عبد الواحد سالم  $^{2}$  و محمد علي عبد العزيز  $^{1}$   $^{1}$  معهد بحوث وقاية النباتات - مركز البحوث الزراعية - الدقى - جيزة - مصر  $^{2}$  قسم وقاية النباتات - كلية الزراعة - جامعة عبن شمس

تم دراسة التأثير السام لبعض المركبات ضد الأعمار المختلفة لحشرة بق السيشيلارم الدقيقي ومفترس الفيداليا علي أوراق المانجو تحت الظروف المعملية بأستخدام طريقة التعريض المباشر. أوضحت النتائج أن فعالية مركبات (بيوفلاي، نيمازال، زيت سوبر مصرونا المعدني) مقارنة بمبيد الملاثيون ضد الأعمار غير الكاملة والإناث لبق السيشيلارم الدقيقي وضد الأعمار الكاملة وغير الكاملة لمفترس الفيداليا. أوضحت النتائج أن فعالية مركبات (بيوفلاي، نيمازال، زيت سوبر مصرونا المعدني) كانت متوسطة ضد الأعمار المختلفة لحشرة بق السيشيلارم الدقيقي ومفترس الفيداليا مقارنة بمبيد الملاثيون الذي أعطي تأثيراً شديدا ضد الأعمار غير الكاملة وغير الكاملة لمفترس الفيداليا.