Seasonal abundance of parasitoids (Hymenoptera: Braconidae, Aphidiinae) and predators (Coleoptera: Coccinellidae) of aphids infesting citrus in Greece

Nickolas G. KAVALLIERATOS¹, George J. STATHAS² & Željko TOMANOVIĆ³

¹Laboratory of Agricultural Entomology, Department of Entomology and Agricultural Zoology, Benaki Phytopathological Institute, 8 Stefanou Delta str., GR-14561 Kifissia, Attica, Greece; tel.: +30 2102128018, fax: +30 2108077506; e-mail: nick_kaval@hotmail.com, esimou@aua.gr

² Technological Educational Institute of Kalamata, School of Agricultural Technology, Department of Crop Production, GR-24100, Antikalamos, Messina, Greece

³Institute of Zoology, Faculty of Biology, University of Belgrade, Studentski trg 16, 11000 Belgrade, Serbia and Montenegro

> KAVALLIERATOS, N. G., STATHAS, G. J. & TOMANOVIĆ, Ž., Seasonal abundance of parasitoids (Hymenoptera: Braconidae, Aphidiinae) and predators (Coleoptera: Coccinellidae) of aphids infesting citrus in Greece. Biologia, Bratislava, **59**: 191—196, 2004; ISSN 0006-3088.

> Field experiments were carried out in a citrus orchard in Greece for two years in order to examine the role of aphidophagous insects in the population reduction of aphids infesting citrus. The aphid species found were: Toxoptera aurantii, Aphis (Aphis) qossypii and Myzus (Nectarosiphon) persicae (Hemiptera: Aphidoidea). Among these species T. aurantii was by far the most abundant. The aphidiine parasitoids recorded from T. aurantii were in decreasing order: Aphidius colemani, A. matricariae, Diaeretiella rapae, Praon volucre and Ephedrus persicae (Hymenoptera: Braconidae, Aphidiinae). In the case of A. gossypii, the aphidiine parasitoids emerged were in decreasing order: Binodoxys angelicae, A. colemani and D. rapae (Hymenoptera: Braconidae, Aphidiinae). In contrast, M. persicae was not found to be parasitized. The parasitization of T. aurantii was significantly higher than that of A. gossypii. Coccinellid species found were: Scymnus (Pullus) subvillosus, S. apetzi, S. rubromaculatus, Coccinella septempunctata, Adalia bipunctata, A. decempunctata, Hippodamia (Semiadalia) undecimnotata, and Propylaea quatuordecimpunctata (Coleoptera: Coccinellidae). The species of the genera Scymnus, Coccinella and Adalia were the most abundant.

> Key words: Aphidiinae, Coccinellidae, aphids, citrus, parasitoids, predators.

Introduction

Aphids are very important citrus pests in several citrus growing areas of the world causing great damage both directly and indirectly (BARBAGALLO & PATTI, 1983, 1986; KAVALLIE-RATOS & LYKOURESSIS, 1999, 2000; KAVALLIE- RATOS et. al., 2002b). However, aphids have several natural enemies such as aphidiines and coccinellids that can affect their numbers (STARÝ, 1970; HODEK & HONĚK, 1996). In Greece, nine aphid species have been reported to infest citrus trees (KAVALLIERATOS & LYKOURESSIS, 1999, 2000; KAVALLIERATOS et al., 2002a, b). Furthermore, 11 aphidiine species have been reported to parasitize and ten coccinellid species to prey on aphids infesting citrus in Greece (KATSOYANNOS, 1996; KATSOYANNOS et al., 1997; KAVALLIERATOS & LYKOURESSIS, 1999, 2000; KAVALLIERATOS et al., 2001, 2002a, b).

Recent work has focused on the study of the abundance and the patterns of host utilization of aphid parasitoids on citrus and the interactions among parasitoid species and host density responses (KAVALLIERATOS et al., 2002b). There are also many reports on the parasitoids and predators of aphids infesting citrus. In the current study, it was considered necessary for the simultaneous study of coccinellid and aphidiine abundance on aphids infesting citrus as very little data is available (MICHELENA & SANCHIS, 1997).

Material and methods

In 2000 and 2001, samples were taken every week, from an untreated citrus orchard in Central Greece (Marathon) $(38^{\circ}09' \text{ N}, 23^{\circ}57' \text{ E})$ covering an area of 8,500 m², planted with approximately ten years old, orange trees. Twenty young shoots (two shoots per tree), 20 cm long, were randomly collected on each sampling date (KAVALLIERATOS et al., 2002b).

Each sample was placed separately in a plastic bag. These bags were taken to the laboratory where aphids were identified to species. Live aphids were preserved in a 2:1 ratio of 90% ethyl alcohol and 75% lactic acid (EASTOP & VAN EMDEN, 1972). Mummies, attached on a small leaf piece each, were placed separately in small plastic boxes inside a growth cabinet. On the lid of each box was a circular opening covered with muslin for ventilation in order to maintain similar conditions inside the boxes to those existing in the growth cabinet ($22.5 \,^{\circ}$ C, 65% R.H., 16:8h light:dark regime). The percentage of parasitization was estimated by calculating the number of mummified aphids to the total number of aphids (TOMANOVIĆ et al., 1996; KAVALLIERATOS et al., 2002b, c).

Coccinellids were sampled by beating six randomly chosen branches of trees with a rubber-covered stick over a 1-m^2 cloth screen. The number of adults and larvae of the predators that were dislodged was recorded. Predators were returned to the leaves on the trees with the aid of a small brush (STATHAS, 2001). Regarding the genus *Scymnus* the total number of individuals of all species was recorded. The species of this genus were identified at the adult stage.

Finally, the number of the destroyed mummies (preyed upon) found in each sample was also recorded. They were recognized by the edges of the irregular holes made by coccinellids (darkly stained) (FRAZER & GILBERT, 1976).

Data were analyzed by one-way ANOVA using the statistical package JMP (SALL et al., 2001). Means were compared with the Tukey – Kramer (HSD) test (at P = 0.05).

Results

The numbers of aphids recorded in each sampling year of the study were high mainly from the end of April until the beginning of June (Fig. 1). Orange trees were infested by the aphids *Toxoptera aurantii* (Boyer de Fonscolombe, 1841), *Aphis (Aphis) gossypii* Glover, 1877 and *Myzus* (*Nectarosiphon) persicae* (Sulzer, 1776) (Fig. 1). ANOVA showed significant differences between the species of aphids that infested orange trees (F= 26.61, df = 2, 36, P < 0.0001 in 2000, F = 10,

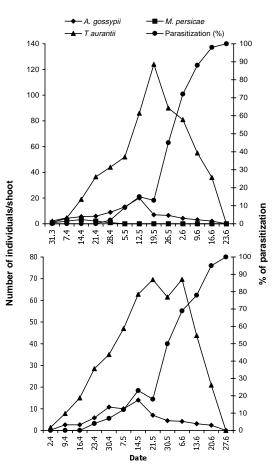


Fig. 1. Percentage of parasitization and number of aphids per shoot (live and mummified) found on orange trees in C Greece in 2000 (top) and 2001 (bottom).

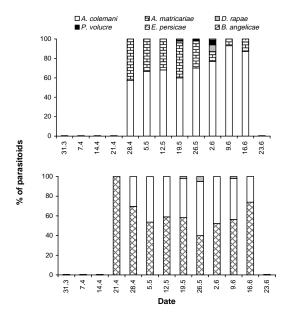


Fig. 2. Percentage of parasitoids of *Toxoptera aurantii* (top) and *Aphis gossypii* (bottom) found on orange trees in C Greece in 2000.

df = 1, 24, P = 0.0035 in 2001). There were significantly more *T. aurantii* ($\bar{x} = 969.69$ in 2000, $\bar{x} = 712.31$, in 2001) than *A. gossypii* ($\bar{x} = 125.54$ in 2000, $\bar{x} = 103.39$ in 2001) or *M. persicae* ($\bar{x} = 13.85$ in 2000).

The highest percentage of parasitization each year was recorded at the end of the period (Fig. 1). T. aurantii was parasitized by Aphidius colemani Viereck, 1912, A. matricariae Haliday, 1834, Diaretiella rapae (M' Intosh, 1855), Ephedrus persicae Froggat, 1904 and Praon volucre (Haliday, 1833). A. gossypii was parasitized by Binodoxys angelicae (Haliday, 1833), D. rapae and A. colemani. In contrast. M. persicae was not found to be parasitized. The relative abundance of parasitoids of T. aurantii and A. gossypii on orange trees per sampling date during 2000 and 2001 is shown in Figs 2–3. Significant differences were recorded between the species of aphidiines that parasitized T. aurantii and A. gossypii on orange trees (F = 13.87, df = 4, 60, P < 0.0001 for T. aurantii in 2000, F = 11.29, df = 2, 36, P = 0.0002 for A. gossypii in 2000 and F = 7.58, df = 2, 36, P = 0.0018 for T. aurantii in 2001). In contrast, no significant differences were found between the aphidiines that parasitized A. qossypii in 2001 (F = 1.56, df = 1, 24, P = 0.22). In the case of T. aurantii, there were significantly more A. colemani ($\bar{x} = 44.54$ in 2000, $\bar{x} = 38.88$ in 2001) than A. matricariae (\bar{x}

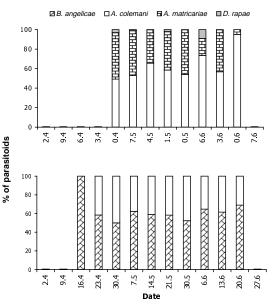


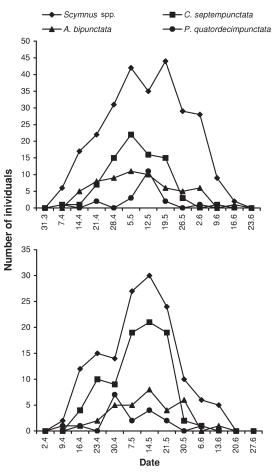
Fig. 3. Percentage of parasitoids of *Toxoptera aurantii* (top) and *Aphis gossypii* (bottom) found on orange trees in C Greece in 2001.

= 15.31 in 2000), *D. rapae* ($\bar{x} = 0.69$ in 2000, $\bar{x} = 1.18$ in 2001), *E. persicae* ($\bar{x} = 0.38$ in 2000) or *P. volucre* ($\bar{x} = 0.62$ in 2000). In contrast, the mean number of *A. colemani* was not significantly different from that of *A. matricariae* in 2001, although lower numbers were recorded ($\bar{x} = 1.38$). In the case of *A. gossypii*, there were significantly more *B. angelicae* ($\bar{x} = 33.16$ in 2000). In contrast, the mean number of *A. colemani* was not significantly more state ($\bar{x} = 33.16$ in 2000). In contrast, the mean number of *A. colemani* was not significantly different from that of *B. angelicae* in both years, although lower numbers of the former were recorded ($\bar{x} = 25.21$ in 2000, $\bar{x} = 28.04$ in 2001).

The numbers of predators increased during the period from March to May and reduced during June (Fig. 4). Scymnus was the dominant coccinellid genus during both years of the study (Fig. 4). Three species of this genus were recorded during the entire experimental period: Scymnus (Pullus) subvillosus (Goeze, 1777), S. apetzi Mulsant, 1846 and S. rubromaculatus (Goeze, 1777) (Tab. 1). Apart from the species presented in Fig. 4, a small number of Hippodamia (Semiadalia) undecimnotata (Schneider, 1792) individuals were recorded in 2000 and 2001 (three and two individuals were recorded on 5.V. and 12.V., respectively in 2000 whereas two, four and one individuals were recorded on 30.IV., 5.V. and 14.V.,

Table 1. Composition of the *Scymnus* spp. adult populations sampled on aphids infesting citrus in C Greece in 2000 and 2001.

| Dates 2000–2001 | | Scymnus spp. n Scymnus (Pull subvillosus | |
|--------------------|----|--|---|
| 31.III.2000 | 0 | 0 | 0 |
| 7.IV.2000 | 6 | 0 | 0 |
| 14.IV.2000 | 14 | 2 | 1 |
| 21.IV.2000 | 21 | 6 | 1 |
| 28.IV.2000 | 15 | 5 | 5 |
| 5.V.2000 | 30 | 7 | 5 |
| 12.V.2000 | 28 | 4 | 3 |
| 19.V.2000 | 33 | 7 | 4 |
| 26.V.2000 | 19 | 4 | 6 |
| 2.VI.2000 | 21 | 7 | 0 |
| 9.VI.2000 | 3 | 3 | 3 |
| 16. VI. 2000 | 1 | 0 | 1 |
| 23.VI.2000 | 0 | 0 | 0 |
| 2.IV.2001 | 0 | 0 | 0 |
| 9.IV.2001 | 2 | 0 | 0 |
| 16.IV.2001 | 7 | 3 | 2 |
| 23.IV.2001 | 9 | 3 | 3 |
| 30.IV.2001 | 10 | 3 | 1 |
| 7.V.2001 | 21 | 5 | 2 |
| 14.V.2001 | 24 | 3 | 3 |
| 21.V.2001 | 18 | 4 | 2 |
| 30.V.2001 | 10 | 0 | 0 |
| 6. VI. 2001 | 1 | 4 | 0 |
| 13. VI. 2001 | 5 | 0 | 1 |
| 20.VI.2001 | 50 | 0 | 0 |
| 27.VI.2001 | 0 | 0 | 0 |



respectively in 2001). Similarly, few individuals of A. decempunctata (L., 1758) were recorded in 2000 and 2001 (one and two individuals were recorded on 5.V. and 12.V., respectively in 2000 whereas two individuals were recorded on 7.V. in 2001).

Significant differences were recorded amongst the genera of coccinellids recorded during both years (F = 12.20, df = 4, 60, P < 0.0001 in 2000,F = 6.55, df = 4, 60, P = 0.0002 in 2000). There were significantly more *Scymnus* spp. ($\bar{x} = 20.38$ in 2000, $\bar{x} = 11.15$ in 2001) than Coccinella septempunctata L., 1758 ($\bar{x} = 6.23$ in 2000), Adalia spp. $(\bar{x} = 4.92 \text{ in } 2000, \ \bar{x} = 2.62 \text{ in } 2001), \ Propylaea$ quatuordecimpunctata (L., 1758) ($\bar{x} = 1.55$ in 2000, \bar{x} = 1.38 in 2001) or H. (S.) undecimnotata (\bar{x} = 0.38 in 2000, $\bar{x} = 0.54$ in 2001). However, the mean number of C. septempunctata was not significantly different from that of Adalia spp., P. quatuordecimpunctata or H. (S.) undecimnotata in both years, although lower numbers of the former were recorded. Finally, during the examination of

Fig. 4. Number of individuals of coccinellid species found on aphids infesting citrus in C Greece in 2000 (top) and 2001 (bottom).

the samples a small number of destroyed mummies were observed during June (a total of 22 individuals in 2000 and 17 in 2001)

Discussion

The predominance of T. aurantii during both years of the study over A. gossypii could be attributed to the factor area since in reports from other citrus growing areas, there were significantly more A. gossypii than T. aurantii (KAVALLIERATOS et al., 2002b). The low numbers of M. persicae could be attributed to the fact that this aphid species is considered a minor species for citrus (BARBAGALLO & PATTI, 1983, 1986; KAVALLIERATOS et. al., 2002b).

The present study, in agreement with previous ones (KAVALLIERATOS & LYKOURESSIS, 1999; KAVALLIERATOS et al., 2002a, b), showed that A. colemani and B. angelicae were the most abundant parasitoids of A. gossypii whereas A. colemani was also the most abundant parasitoid of T. aurantii. In Greece L. testaceipes is the dominant parasitoid species of aphids infesting citrus (T. aurantii, A. gossypii, A. craccivora) only in those areas where it has been established (KAVALLIERATOS & LYKOURESSIS, 1999) whereas in others it is a minor parasitoid species (KAVALLIERATOS et al., 2002b) or as in the present case it does not even exist. A. matri*cariae* appeared also to be an abundant parasitoid species on T. aurantii following A. colemani. However, from previous studies in Greece and elsewhere (TREMBLAY et al., 1980; TREM-BLAY, 1984; KAVALLIERATOS & LYKOURESSIS, 1999; KAVALLIERATOS et al., 2002b) it is reported that A. matricariae appears generally in low percentages in comparison with other aphidiines from T. aurantii. The other aphidiines found in the present study: D. rapae, P. volucre, E. persicae which were recorded in low numbers on A. gossypii and T. aurantii are considered to be minor parasitoids of aphids infesting citrus (TREMBLAY, 1984: KAVALLIERATOS & LYKOURESSIS, 1999: KAVALLIERATOS et al., 2002b). The fact that M. persicae was not found to be parasitized could be attributed to its limited numbers (STARÝ, 1970; KAVALLIERATOS et al., 2002b).

The initial increase and the subsequent decrease in the number of coccinellids could be attributed to changes in the availability of food, given that these species react numerically to changes of prey densities (HODEK, 1973; HODEK & HONĚK, 1996). Particularly for *C. septempunctata* the rapid decline of its population towards the end of June may be explained by the summer diapause of a part of its population that has been observed in Greece and the migration of a large part of the population to hibernation sites (KATSOYANNOS et al., 1997).

The species of predators found on A. gosypii, T. aurantii and M. persicae during the present study have also been observed in other studies. S. (P.) subvillosus, S. apetzi, S. rubromaculatus, C. septempunctata, A. bipunctata, H. undecimnotata, A. decempunctata and P. quatuordecimpunctata have been found previously on aphids infesting citrus in Greece (KATSOYANNOS, 1996; KATSOYANNOS et al., 1997; KAVALLIERATOS et al. 2002a). With respect to the population composition of coccinellid on aphids infesting citrus, BARBAGALLO & PATTI (1983) reported that in Italy *C. septempunctata* and *Scymnus* spp. appeared to be important predators. Similarly, MICHELENA & SANCHIS (1997) reported that in Spain *C. septempunctata* and *S. subvillosus* dominated the other coccinellid species on aphids infesting citrus. In Greece (Western Peloponnese) control of aphids on citrus was achieved with augmentative releases of *C. septempunctata* adults imported from Italy (STATHAS, unpubl. data). These facts are in accordance with the high numbers mainly of *Scymnus* spp. and also of *C. septempunctata* (Fig. 4) observed during the present study.

The small number of mummies destroyed by coccinellids found towards the end of the period could be attributed to the absence of live aphids and to the presence mostly of mummified aphids. The lack of new growth during summer in citrus trees makes them unsuitable for infestation causing the migration of aphids to alternative host plants and the subsequent population decline which is unrelated to intensive parasitization (BARBAGALLO & PATTI, 1986; KAVALLIERATOS et al., 2002b). TAKIZAWA et al. (2000) showed that in the absence of live aphids, predatory labyrids eat parasitized aphids and mummies.

Predators appeared on aphids earlier than parasitoids during both years of the study. The earlier activity of coccinellids on aphids, the activity of aphidiines, which in agreement with other studies appear generally after the development of aphid population to high levels (STARÝ, 1970; KAVALLIERATOS et al., 2002b), as well as the summer migration of aphids, resulted in the final proportion 80–100% of parasitized aphids/living aphids during the end of the study in June.

Given that aphidiines and coccinellids are abundant insect groups in citrus (KAVALLIERA-TOS & LYKOURESSIS, 1999, 2000; KAVALLIERA-TOS et al., 2001, 2002b; MAGRO et al., 1999) further experimentation is required in order to assess their interactions in the field for understanding better ways of biological control strategies in citrus.

References

- BARBAGALLO, S. & PATTI, I. 1983. Citrus aphids and their entomophagous in Italy, pp. 116–119. In: CAVALLORO, R. (ed.) Proc. Meet. EC Exp. Group. A. A. Balkema, Rotterdam.
- BARBAGALLO, S. & PATTI, I. 1986. The citrus aphids: Behaviour, damages and integrated control, pp. 67–75. In: CAVALLORO, R. and DI MARTINO, E. (eds) Proc. Exp. Meet. A. A. Balkema, Rotterdam.

EASTOP, V. F. & VAN EMDEN, V. F. 1972. The insect material, pp. 1–45. In: VAN EMDEN, H. F. (ed.) Aphid technology, Academic Press, London.

- FRAZER, B. D. & GILBERT, N. 1976. Coccinellids and aphids: a quantitative study of the impact of adult labyrids (Coleoptera: Coccinellidae) preying on field populations of pea aphids (Homoptera: Aphididae). J. Entomol. Soc. British Columbia 73: 33–56.
- HODEK, I. 1973. Biology of Coccinellidae. Dr W. Junk, The Hague, The Netherlands, 260 pp.
- HODEK, I. & HONĚK, A. 1996. Ecology of Coccinellidae. Kluwer Academic Publishers, Dordrecht, The Netherlands, 464 pp.
- KATSOYANNOS, P. 1996. Integrated insect pest management for citrus in Northern Mediterranean Countries. Benaki Phytopathological Institute, Athens, Greece, 110 pp.
- KATSOYANNOS, P., KONTODIMAS, D. C., STATHAS, G. J. & TSARTALIS, C. T. 1997. Establishment of *Harmonia axyridis* Pallas (Coleoptera: Coccinellidae) on citrus and some data on its phenology in Greece. Phytoparasitica **25**: 183–191.
- KAVALLIERATOS, N. & LYKOURESSIS, D. P. 1999. Parasitoids (Hymenoptera: Braconidae) emerged from aphids (Homoptera: Aphidoidea) on citrus and their frequency in Greece. Boll. Lab. Entomol. Agr. Portici 55: 93–104.
- KAVALLIERATOS, N. G. & LYKOURESSIS, D. P. 2000. The coloration of *Aphis gossypii* Glover mummies on citrus and other plants as a useful tool for parasitoid (Hymenoptera: Braconidae: Aphidiinae) identification. Israel J. Entomol. **34** (in press).
- KAVALLIERATOS, N. G., LYKOURESSIS, D. P., SARLIS,
 G. P., STATHAS, G. J., SANCHIS SEGOVIA, A.
 & ATHANASSIOU, C. G. 2001. The Aphidiinae (Hymenoptera: Ichneumonoidea: Braconidae) of Greece. Phytoparasitica 29: 306–340.
- KAVALLIERATOS, N. G., STATHAS, G. J. & TOMA-NOVIĆ, Ž. 2002a. Seasonal abundance of parasitoids (Hymenoptera: Braconidae: Aphidiinae) and predators (Coleoptera: Coccinellidae) of aphids infesting citrus, p. 80. In: Progr. Abstr. Particip. 8th Int. Symp. Ecol. Aphidoph, Dept. Biol., Univ. Azores, Tipografia Aníbal, Ponta Delgada.
- KAVALLIERATOS, N. G., ATHANASSIOU, C. G., STA-THAS, G. J. & TOMANOVIĆ, Ž. 2002b. Aphid parasitoids (Hymenoptera: Braconidae: Aphidiinae) on citrus: seasonal abundance, association with the species of host plant and sampling indices. Phytoparasitica **30**: 365–377.

- KAVALLIERATOS, N. G., STATHAS, G. J., ATHANAS-SIOU, C. G., & PAPADOULIS, G. T. 2002c. Dittrichia viscosa and Rubus ulmifolius as reservoirs of aphid parasitoids (Hymenoptera: Braconidae: Aphidiinae) and the role of certain coccinellid species. Phytoparasitica **30**: 231–242.
- MAGRO, A., ARAÚJO, J. & HEPTINNE, J. L. 1999. Coccinellids (Coleoptera: Coccinellidae) in citrus groves in Portugal: listing and analysis of geographical distribution. Boll. San. Veg. Plagas 25: 335–345.
- MICHELENA, J. M. & SANCHIS, A. 1997. Evolución del parasitismo y fauna útil sobre pulgones en una parcela de cítricos. Bol. San. Veg. Plagas 23: 241– 255.
- SALL, J., LEHMAN, A. & CREIGHTON, L. 2001. JMP Start Statistics. A guide to statistics and data analysis using JMP and JMP IN software. Duxbury press, Belmont, Canada, USA, 491 pp.
- STARÝ, P. 1970. Biology of aphid parasites (Hymenoptera: Aphidiidae) with respect to integrated control. Dr. W. Junk, The Hague, The Netherlands, 643 pp.
- STATHAS, G. 2001. Ecological data on predators of *Paralatoria pergandii* Comstock (Hemiptera: Diaspididae) on sour orange trees in Southern Greece. Phytoparasitica **29**: 207–214.
- TAKIZAWA, T., YASUDA, H. & AGARWALA, B. K. 2000. Effects of parasitized aphids (Homoptera, Aphididae) as food on larval performance of three predatory labyrids (Coleoptera: Coccinellidae). Appl. Entomol. Zool. 35: 467–472.
- TOMANOVIĆ, Ž., BRAJKOVIĆ, M., KRUNIĆ, M. & STANISAVLJEVIĆ, L. 1996. Seasonal dynamics, parasitization and colour polymorphism of the pea aphid, Acyrthosiphon pisum (Harris) (Aphididae: Homoptera) on alfalfa in the South part of the Pannonian area. Tiscia **30**: 45–48.
- TREMBLAY, E. 1984. The parasitoid complex (Hymenoptera: Ichneumonoidea) of *Toxoptera aurantii* (Homoptera: Aphidoidea) in the Mediterranean area. Entomophaga **29**: 203–209.
- TREMBLAY, E., BARBAGALLO, S., MICIELI DE BIASE, L., MONACO, R. & ORTU, S. 1980. Composizione dell' entomophaouna parassitica vivente a carico degli afidi degli agrumi in Italia (Hymenoptera: Ichneumonoidea, Homoptera: Aphidoidea). Boll. Lab. Entomol. Agr. Filippo Silvestri 37: 209–216.

Received November 13, 2002 Accepted April 10, 2003