# Mating behaviour of the aphidophagous ladybird beetle *Coelophora saucia* (Coleoptera: Coccinellidae)

# **Omkar\* and Satyendra Kumar Singh**

Ladybird Research Laboratory, Department of Zoology, University of Lucknow, Lucknow 226 007, India

(Accepted 7 December 2009)

**Abstract.** The age-specific mating incidence and mating behaviour of an aphidophagous ladybird beetle *Coelophora saucia* Mulsant were studied. Males started mating at the age of 4 days. Newly emerged females mated with older males albeit forcibly. The incidence of mating was 100% at the age of 10 days. Courtship involved five steps, viz. approach, watch, examine, mount and attempt, and was male dominated under laboratory conditions. Results indicate that physical cues probably play a role in the initiation of courtship, while chemical signals are probably involved in the continuation of courtship, culminating in intromission. The mating duration, latent period and number of bouts gradually decreased with increase in the number of matings; however, the interval between bouts slightly increased. Pseudo-mating with dead mates was observed in *C. saucia*. The oviposition period, fecundity and % egg viability were highest in females mated multiple times, while lowest in those that mated once.

Key words: Coelophora saucia, Coccinellidae, reproduction, courtship, mating behaviour

# Introduction

Mating and associated reproductive behaviour other than maximizing the chances of survival of future generations are known to play an important role in speciation, species isolation and species recognition (Alexander, 1962, 1964; Llovd, 1966). In insects, it has been used to understand: (i) ecological circumstances promoting sexual selection (Wickman and Rutowski, 1999), (ii) evolution of diverse mating systems (Thornhill and Alcock, 1983; Arnqvist and Nilsson, 2000; Ide and Kondoh, 2000; Rowe and Arnqvist, 2002), (iii) patterns of mate guarding and sperm competition (Parker, 1970; Alcock, 1994), and (iv) adaptations of copulatory mechanisms in closely related species (Johnson et al., 2000; Eberhard, 2001; Miller, 2003). Studies on mating and reproductive behaviour of an organism provide valuable information helpful in numerous biological and evolutionary interpretations, which thus necessitates detailed investigations covering these aspects. In ladybird beetles, which are potential biocontrol agents of numerous pest species, these aspects are relatively less explored in comparison with studies on their life history and predatory traits (see Hodek and Honek, 1996; Dixon, 2000).

The courtship and mating behaviour in ladybird beetles have been elucidated with only a few deviations (Obata, 1987, 1988*a,b*; Isogai *et al.*, 1990; Obata and Johki, 1991; Maisin *et al.*, 1997; Omkar and Srivastava, 2002; Omkar, 2004; Omkar and Pervez, 2005). Preferential mating based on morph has been reported in *Adalia bipunctata* (L.) (Majerus *et al.*, 1982) and *Harmonia axyridis* Pallas (Osawa and Nishida, 1992; Wang *et al.*, 2009), with poor food conditions, presence of spermatophore in bursa and different activity levels of males (Obata, 1988*a*). A few studies also focus on the

<sup>\*</sup>E-mail: omkaar55@hotmail.com

role of cues in mate recognition (Hemptinne *et al.*, 1998; Omkar and Srivastava, 2002; Omkar, 2004; Omkar and James, 2005; Omkar and Pervez, 2005; Bind, 2007). A recent study on mating behaviour discusses the temporal effect of mating (Haddrill *et al.*, 2007). A review on sexual activity of ladybirds also mentions numerous gaps and inconclusive evidence (Hodek and Ceryngier, 2000) with suggestions for the expansion of such studies in a number of ladybird species. Thus the present study on *Coelophora saucia* Mulsant has been undertaken to add some information on mating and reproductive behaviour of this ladybird beetle.

Coelophora saucia is a large and black polymorphic ladybird occurring in typical and melanic forms. Little is known about its prey record with incidence reported on colonies of the groundnut aphid Aphis craccivora Koch (Saharia, 1980; Omkar et al., 2005) and the sugarcane woolly aphid Ceratovacuna lanigera Zehntner in India (Joshi and Viraktamath, 2004; Singh and Tripathi, 2008). It possesses high biocontrol potential for aphids and mealybugs (Dai, 1990; Pathak, 2008). A few biological aspects of Coleophora spp. such as prey-, photoperiod- and wavelength-dependent development and immature survival, numerical and functional responses (Omkar et al., 2005; Omkar and Pathak, 2006; Pathak, 2008) and effect of mating duration on fecundity and % egg viability (Omkar et al., 2005) have been studied. However, many more aspects pertaining to reproduction remain unexplored. The present study was designed to determine for the first time in this ladybird beetle: (i) age-specific mating incidence, (ii) mating behaviour, (iii) mate recognition cues and (iv) effect of multiple matings on reproductive attributes.

# Materials and methods

### Stock maintenance

Adults of *C. saucia* were collected from *A. craccivora*-infested lablab beans (*Dolichos lablab* (L.), Fabaceae) in fields in the suburbs of Lucknow (26°50'N, 80°54'E), India and brought to the laboratory. They were reared on a daily *ad libitum* supply of above prey under constant laboratory conditions ( $25 \pm 2$ °C;  $65 \pm 5$ % relative humidity; 12 h light-12 h dark). Adults were paired in Petri dishes (9.0 × 1.5 cm) along with *ad libitum* prey and allowed to mate. Eggs laid were separated daily and the resultant progeny reared until pupation in glass beakers (11.0 × 5.0 cm). Newly emerged (NE) adults were isolated and used in the experiments.

### **Experimental set-up**

# Age-specific mating incidences and pre-mating period

For the purpose of studying age-specific mating incidence and pre-mating period in C. saucia, NE adults (both males and females) were isolated after emergence and maintained separately on ad libitum prey up to different ages, per experimental requirement. NE males were paired for mating with different aged females (0-, 1-, 2-, 4-, 6-, 8- or 10-day-old) at 10.00 h and observed continuously for the first 30 min and thereafter after every 1 h for the establishment of genital contact. In case of mating, the female was removed after its termination. In absence of mating, the pairs were depaired at 18.00 h and the adults discarded from the experiment. Such pairing was repeated with males of different ages and the mating incidence recorded. Ten replicates per mating combination were observed.

Data on % mating incidences were subjected to  $\chi^2$ -test. Mating proportion (total number of matings at a particular age/total number of sets designed) was correlated with the age of the ladybird, and the predicted age of sexual maturation of male and female was determined by an eye-fit curve to a point where 50% of mating occurred (Hemptinne *et al.*, 2001).

#### Courtship and mating behaviour

Ten-day-old unmated males and females of *C. saucia* were kept in transparent plastic Petri dishes (size as above) to observe courtship and mating behaviour under a stereoscopic binocular microscope (at x16 and x40 magnifications). All observations were made in ten replicates. Terminology used to describe courtship and mating behaviour followed those from Obata (1987) and Omkar and Pervez (2005).

#### Mate recognition cues

To assess the role of physical and chemical cues in eliciting courtship and mating behaviour, eight different models ((i) freshly dead female, (ii) 1-day-long dead female, (iii) 3-day-long dead female, (iv) 5-day-long dead female, (v) 10-day-long dead female, (vi) 20-day-long dead female, (vii) freshly dead male and (viii) freshly dead *Coccinella transversalis* (Fab.) female) were used. Ten-day-old unmated males were paired with any one of the models and observed for 1 h. Observations were made using a stereoscopic binocular at x6.4, x16 and x40 magnifications. If mating was observed with dead models, then this mating duration (known as the pseudo-mating duration) was recorded.

Each set-up was replicated ten times. Behaviour was catalogued following Obata (1987) and Omkar and Pervez (2005). Dead models were prepared by freezing 10-day-old adults to death at 0 °C. They were refrigerated at the same temperature until further use.

# Effect of multiple matings

Ten-day-old unmated adults were paired in Petri dishes (one pair per Petri dish). Males were removed after 1, 2, 4, 6, 8, 10 and 20 matings. Mating duration, latent period, interval and number of bouts in each set-up were recorded. Thereafter, the isolated females were observed for oviposition period, fecundity and % egg viability. Male and female longevity was also observed and the experiment was replicated ten times.

The effect of number of matings on mating duration, latent period, interval and number of bouts, fecundity, oviposition period and longevity of males and females was tested using one-way ANOVA followed by Tukey's *post hoc* test of comparison.

### Results

#### Age-specific mating incidences and pre-mating period

Males did not mate up to the age of 2 days. Mating started in 4-day-old males and increased up to 100% at the age of 10 days. NE females were found to mate with 6-day-old and above males. One hundred per cent mating incidence was noted in NE females when paired with 10-day-old males. Females of all ages showed 100% mating incidence with 10-day-old males (Fig. 1). Drop lines drawn at 50% willingness to mate indicate that females did not show 50% willingness to mate up to the age of 10 days and in males up to the age of 7 days (Fig. 2). This observed difference in sexual maturity of females, i.e. 100% mating incidence at 10 days in

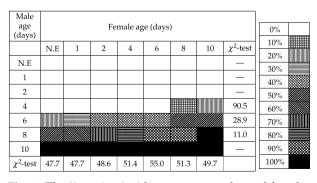
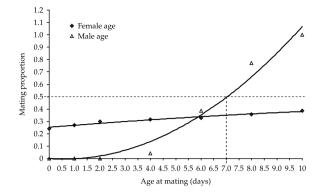


Fig. 1. The % mating incidence among males and females of *Coelophora saucia* of different ages



**Fig. 2.** Proportion of matings in male and female *Coelophora saucia* of different ages. Dashed lines indicate drop lines at 50% mating incidence and on to *X*-axis

the experimental approach and the less than 50% willingness at 10 days through the statistical approach, is possibly due to the pooling of data in the latter method. As the statistical approach of pooling causes data ranging from 0 to 100% mating incidence to be assessed cumulatively and fitted to an eye-fit curve, 50% willingness to mate at 10 days is likely to be a statistical artefact. Such a result thus suggests this approach to be not a very suitable one. The older males forced and succeeded in coercing the NE females to mate. Rejection displays by the females involving kicking attempts did not deter the older males from forcibly mating with them. However, all C. saucia adults mated at the age of 10 days, indicating sexual maturity of both sexes.

#### Courtship and mating behaviour

A ten-day-old male approached and watched the female from a distance of about 1 cm. The male then moved closer and established bodily contact with the female after touching (examine) her mouthparts and antennae with his antennae. Thereafter, male made copulatory attempts by climbing over (mount) her elytra followed by attempts at intromission (attempt). After successful intromission, the male remained still for a short period, termed as the latent period (Table 1). Later, the male started shaking his abdomen laterally (units) while holding the female with the fore- and midlegs. After two to five lateral shakings, there was a rest phase; the units and rest phase together constituting a bout (Table 1). In a regular pattern, after bouts, the male moved up and down for a while (strokes); thereafter, the male rested for a very brief period known as the interval. During mating, the male also rubbed his mandibles and forelegs on female elytra, and the two parameres on the ventral surface of the female abdomen. During the last phase, the male remained

No. of matings	Mating duration (min)	Latent period (s)	Interval (s)	No. of bouts during copulation
One	422.40 ± 9.50d	$12.40 \pm 0.73d$	4.20 ± 0.29a	352.20 ± 6.27e
Two	$416.50 \pm 14.95d$	$10.70 \pm 0.58$ cd	$4.50 \pm 0.48a$	$334.50 \pm 11.39e$
Four	$402.20 \pm 9.70$ cd	$8.10 \pm 0.62c$	$6.00 \pm 0.42$ ab	$303.80 \pm 8.82d$
Six	$375.00 \pm 8.77c$	$7.70 \pm 0.63 bc$	$6.80 \pm 0.42b$	$270.10 \pm 5.69c$
Eight	$330.30 \pm 7.35b$	$6.20 \pm 1.25 bc$	$7.90 \pm 0.94b$	$242.20 \pm 4.50 bc$
Ten	303.80 ± 7.70b	$4.70 \pm 1.60b$	$8.30 \pm 0.96b$	$230.10 \pm 12.70b$
Twenty	$83.50 \pm 9.24a$	$1.30 \pm 0.15a$	$12.70 \pm 0.63c$	$62.10 \pm 3.39a$
F-value	144.59	16.52	25.31	137.12

Table 1. Mating duration, latent period, interval and number of bouts during different number of matings in *Coelophora saucia* 

Values are means  $\pm$  SE. *F*-values are significant at *P* < 0.001. Data followed by same letter are not significantly different.

stationary for a few minutes and the female showed termination display by kicking away the male. After termination of mating, the male walked away and the female remained stationary for a few minutes. Both male and female cleaned their mouthparts and antennae by forelegs.

#### Mate recognition cues

*Coelophora saucia* males were observed to pseudomate with freshly dead, 1-, 3-, 5- and 10-day-long dead females. Pseudo-mating duration decreased with increase in time of death of female. No attempt at pseudo-mating was observed with the 20-day-long dead female, freshly dead heterospecific female and conspecific males. Male beetles did not respond after examination of freshly dead heterospecific females and conspecific males. They approached, watched and moved away when a 20-day-long dead female was provided (Table 2). All steps of courtship behaviour except for examine differed significantly when males were exposed to the various models (Table 2).

#### Effect of multiple matings

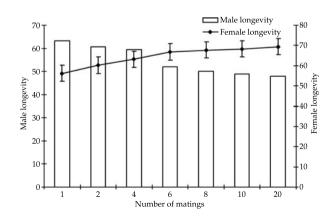
The mating duration (F = 144.59; df = 9, 69; P < 0.001; Table 1) and latent period (F = 16.52; df = 6, 69; P < 0.001; Table 1) decreased with increase in the number of matings in *C. saucia*. Interval (F = 25.31; df = 6, 69; P < 0.001; Table 2) and number of bouts (F = 137.12; df = 6, 69; P < 0.001; Table 1) increased with the number of matings.

Increase in the number of matings led to increase in the oviposition period (F = 15.09; df = 6, 69; P < 0.001; Table 3)), fecundity (F = 10.88; df = 6, 69; P < 0.001; Table 3) and % egg viability (F = 11.10; df = 6, 69; P < 0.001; Table 3). Female longevity also increased with increase in number of matings (F = 7.37; df = 6, 69; P < 0.001), while male longevity decreased (F = 10.80; df = 6, 69; P < 0.001) (Fig. 3).

# Discussion

The lack of mating incidence in NE to 2-day-old males may be ascribed to (i) the lack of elytral cuticular hardness and (ii) the probable immature state of gonads. This has been suggested for other ladybird species (Omkar and Srivastava, 2002; Omkar and Pervez, 2005). The relatively increased mating incidence of younger males with older females may probably be a result of increased release of pheromones and the resultant stimulation by mature and older females. A similar pattern of mating incidence was observed in Propylea dissecta (Mulsant) (Pervez et al., 2004), Coccinella septempunctata Linnaeus (Srivastava and Omkar, 2004), A. bipunctata (Hemptinne et al., 2001), Cheilomenes sexmaculata Fab. (Bind, 2007) and in the green capsid bug Lygocoris pabulinus (L.) (Groot et al., 1998).

Twenty per cent mating incidence occurred in NE females of *C. saucia* when paired with 6-day-old



**Fig. 3.** Effect of number of matings on male and female longevity of *Coelophora saucia* 

	Events of courtship						
Models	А	W	Е	М	At	Mt	Pseudo-mating duration (min)
Freshly dead female	10	9	3	8	9	7	188.30 ± 14.20d
1 day dead female	8	5	4	6	6	5	$150.40 \pm 20.79c$
3 day dead female	6	5	4	5	3	4	$146.50 \pm 19.76c$
5 day dead female	4	5	5	5	2	2	$94.50 \pm 7.25b$
10 day dead female	5	5	4	5	3	2	$42.00 \pm 8.63a$
20 day dead female	4	3	0	0	0	0	_
Freshly dead heterospecific female	9	7	4	0	0	0	_
Freshly dead male	4	3	2	0	0	0	_
$\chi^2$ -value	2.56**	8.31**	1.34*	5.01**	10.12**	12.01**	F-value = 14.03**

Table 2. Courtship and mating displays of male ladybird beetles when provided with dead mates

A, approach; W, watch; E, examine; M, mount; At, attempt; Mt, mated.

The values indicate the number of males out of ten replicates performing the particular courtship or mating acts. \* and \*\* indicate *F*- and  $\chi^2$ -values to be significant at *P* > 0.05 and < 0.001, respectively. Data followed by the same letter are not significantly different.

males, despite mating refusals. Such forced mating indicates the aggressiveness/high urge of the male to mate once sexually mature. The present finding thus disagrees with earlier reports regarding unresponsiveness of males towards NE females in other ladybirds (Obata, 1988a; Majerus, 1994; Hodek and Honek, 1996). However, mating incidences of immature females with older males have earlier been observed in A. bipunctata (Hemptinne et al., 2001), P. dissecta (Pervez et al., 2004; Omkar and Pervez, 2005) and C. septempunctata (Srivastava and Omkar, 2004). This forced mating of NE females is likely to be an artefact of the closed laboratory arena and is unlikely to occur in nature, where females will probably escape. A particularly prominent example in nature of mating with NE females in the ladybird Leptothea galbula (Mulsant) has been reported by Richards (1980). The males of this ladybird wait near the female pupae, probably attracted by the presence of chemicals.

Courtship is an important part of reproduction in which males either compete for mates or are selected by the females. The male ladybird is relatively smaller in size in comparison with females but is the more active mate, and so they dominate the courtship display. The courtship steps observed were similar to that seen in *H. axyridis* (Obata, 1987), *C. septempunctata* (Omkar and Srivastava, 2002), *C. sexmaculata* (Bind, 2007), *C. transversalis* (Omkar and James, 2005) and *P. dissecta* (Omkar and Pervez, 2005). The step embrace recorded in *P. dissecta* (Omkar and Pervez, 2005) and the licking of the dorsal elytral surface of the female by the maxillary palps of males in *C. sexmaculata* (Maisin *et al.*, 1997) were not found in *C. saucia*.

Though the courtship displays in ladybirds do occur, they do not seem to play the role of impressing the female with their virility due to their lack of elaborateness. They are thus likely to be (i) appeasement acts involving slow approach to prevent rejection and/or (ii) confirmation steps to ensure the sex of the potential mate. The latter is suggested due to the observed steps of courtship when provided with dead male models.

Table 3. Effect of number of matings on the reproductive attributes of Coelophora saucia

No. of matings	Oviposition period (days)	Fecundity (in eggs)	Egg viability (%) 89.32 ± 0.88a	
One	$53.70 \pm 0.93a$	$1506.40 \pm 98.51a$		
Two	$54.60 \pm 1.30a$	$1584.40 \pm 130.74a$	$91.60 \pm 1.26ab$	
Four	$60.40 \pm 1.54b$	$1702.00 \pm 43.13$ ab	$94.30 \pm 0.64b$	
Six	62.80 ± 1.29bc	$1894.70 \pm 39.41b$	$95.05 \pm 0.42b$	
Eight	$64.70 \pm 1.19 bc$	$2010.10 \pm 36.33b$	$95.57 \pm 0.80b$	
Ten	$65.50 \pm 1.06c$	2163.40 ± 82.80b	$96.80 \pm 0.72b$	
Twenty	$66.10 \pm 1.75c$	2192.20 ± 99.93b	$96.34 \pm 0.72b$	
<i>F</i> -value	15.09	10.88	11.10	

Values are means  $\pm$  SE. *F*-values are significant at *P* < 0.001. Data followed by the same letter are not significantly different.

Male ladybirds are probably stimulated by the pheromones released from the female or certain chemicals present on the female body surface (Obata, 1987), which are perceived by contact chemoreception. Males performed more pre-mating displays with freshly dead conspecific females, indicating the probable presence of chemical signals responsible for attraction of males to live females. Chemical signals involved are likely to be perceived at (i) long (by olfaction) or/and (ii) short (by contact chemoreception) distances (Chapman, 1998). Increase in time since death led to reduced courtship displays; this could probably be a result of fading of chemical signals as well as disfigurement.

Pseudo-mating with female models dead for 10 days indicates probable persistence of chemicals, most likely perceived by contact. The role of long-distance attractants/pheromones in attraction towards dead models can be discounted as they are secreted actively by the adults in response to certain stimulation or physiological changes, a process unlikely in dead models. Pseudo-mating has also been reported in the pale morph of P. dissecta (Omkar and Pervez, 2005). It has been considered an artefact of laboratory rearing, and attributed to (i) the confined experimental arena, (ii) the high sexual urge of the unmated males, (iii) non-disintegrated female bodies and (iv) the lack of mate option for the sexually stimulated male ladybirds (Omkar and Pervez, 2005). The decrease in the time of mating with the increase in time since death probably indicates decrease in chemical signals, disfigurement and increasing stiffening of the female body. The absence of mounting and copulatory attempts in the case of females dead for 20 days may be attributed mainly to physical disfigurement, but chemical signals might also play a role. The small size of the experimental arena makes the likelihood of chemical cues playing a role in mate recognition quite unlikely. In ladybirds, alkanes have been identified to play a role in species as well as sex recognition and may be involved in mate recognition (Hemptinne et al., 1998). The similar shape and size of the heterospecific female may be the cause for the initial steps of courtship. However, the probable lack of suitable chemical signals may be ascribed to the discontinuation of courtship. Determination of chemical cues, however, requires further experimentation. Physical cues, such as visual or tactile cues, thus seem to be more complicit in the initiation of courtship, while chemical cues probably play a role in its progression at least in the laboratory environment.

Prolonged mating duration and increased number of bouts during first mating indicate that insemination takes sometime and requires more bouts for sperm transfer (Ueno, 1994). Decreased mating duration and number of bouts in subsequent matings might be ascribed to depletion of sperm storage and male exhaustion. Males spend a lot of energy in performing bouts, and hence they may need some time to restore sperm reserves and regain strength, leading to gradually increased latent periods and intervals in subsequent matings. Female ladybirds mated once laid lesser eggs than those multiply mated, suggesting that a single mating is not enough to fertilize the entire ova. Enhanced fecundity and egg viability after multiple matings are indicative of proper stimulation and insemination of female ladybirds. These findings agree with those recorded in A. bipunctata, Propylea quatuordecimpunctata (Linnaeus) and Harmonia quadripunctata (Majerus, 1994), Cryptolaemus montrouzieri Mulsant (Kaufmann, 1996), C. transversalis (Omkar and James, 2005) and C. sexmaculata (Omkar et al., 2006; Bind, 2007). However, the same has not been found true in A. bipunctata, where egg production and hatching were not influenced by both the number of matings (Haddrill *et al.*, 2007; Perry and Rowe, 2008) and mates (Haddrill et al., 2007). The decrease in time for commencement of mating with the number of matings probably indicates the familiarity with the mates.

Thus it can be inferred that: (i) mating incidences increase with increase in age of male and female *C. saucia*; (ii) mating duration, latent period and number of bouts gradually decrease with increase in number of matings, whereas the interval between the bouts slightly increased; (iii) pseudo-mating was observed in *C. saucia*; (iv) physical cues such as visual or tactile cues are likely to play a more important role in the initiation of courtship, while chemical cues are probably responsible for its further continuation ending in culmination of mating; and (v) oviposition period, fecundity and % egg viability were higher in the females multiply mated than those mated once.

#### Acknowledgements

The authors thank the Council of Scientific and Industrial Research, New Delhi (India) for financial assistance in the form of a research grant.

## References

- Alcock J. (1994) Post insemination associations between males and females in insects: the mate-guarding hypothesis. *Annual Review of Entomology* 39, 1–21.
- Alexander R. D. (1962) Evolutionary change in cricket acoustical communication. *Evolution* 16, 443–467.
- Alexander R. D. (1964) The evolution of mating behavior in arthropods, pp. 78–94. In *Insect Reproduction*

*Symposium No.* 2 (edited by K. C. Highnam). Royal Entomological Society, London.

- Arnqvist G. and Nilsson T. (2000) The evolution of polyandry: multiple mating and female fitness in insects. *Animal Behaviour* 60, 145–164.
- Bind R. B. (2007) Reproductive behaviour of a generalist aphidophagous ladybird beetle *Cheilomenes sexmaculata* (Coleoptera: Coccinellidae). *International Journal of Tropical Insect Science* 27, 78–84.
- Chapman R. F. (1998) *The Insects: Structure and Function*, 4th edn. Cambridge University Press. 770 pp.
- Dai Y. J. (1990) Seasonal occurrence of *Coelophora saucia* (Col.: Coccinellidae) and its predation rate on aphids. *Chinese Journal of Biological Control* 6, 113–115.
- Dixon A. F. G. (2000) Insect Predator-Prey Dynamics, Ladybird Beetles and Biological Control. Cambridge University Press, Cambridge. 257 pp.
- Eberhard W. G. (2001) Species-specific genitalic copulatory courtship in sepsid flies (Diptera, Sepsidae, Microsepsis) and theories of genitalic evolution. *Evolution* 55, 93–102.
- Groot A. T., van der Wal E., Schuurman A., Visser J. H., Blommers L. H. M. and van Becdk T. A. (1998) Copulation behaviour of *Lygocoris pabulinus* under laboratory conditions. *Entomologia Experimentalis et Applicata* 88, 219–228.
- Haddrill P. R., Shuker D. M., Mayes S. and Majerus M. E. N. (2007) Temporal effects of multiple mating on components of fitness in the two-spot ladybird, *Adalia bipunctata* (Coleoptera: Coccinellidae). *European Journal of Entomology* 104, 393–398.
- Hemptinne J. L., Dixon A. F. G. and Adam B. (2001) Do males and females of the two-spot ladybird beetle, *Adalia bipunctata* (L.) differ in when they mature sexually? *Journal of Insect Behavior* 14, 411–419.
- Hemptinne J. L., Lognay G. and Dixon A. F. G. (1998) Mate recognition in the two-spot ladybird beetle, *Adalia bipunctata*: role of chemical and behavioural cues. *Journal of Insect Physiology* 44, 1163–1171.
- Hodek I. and Ceryngier P. (2000) Sexual activity in Coccinellidae (Coleoptera): a review. *European Journal* of Entomology 97, 449–456.
- Hodek I. and Honek A. (1996) *Ecology of Coccinellidae*. Kluwer Academic Publisher, Dordrecht. 464 pp.
- Ide J.-Y. and Kondoh M. (2000) Male–female evolutionary game on mate-locating behaviour and evolution of mating systems in insects. *Ecology Letters* 3, 433–440.
- Isogai M., Sakurai H. and Takeda S. (1990) Relationship between spermatogenesis and diapause in the ladybird beetle, *Coccinella septempunctata brucki* Mulsant. *Research Bulletin of the Faculty of Agriculture*, *Gifu University* 55, 93–99.
- Johnson K. P., McKinney F., Wilson R. and Sorenson M. D. (2000) The evolution of postcopulatory displays in dabbling ducks (Anatini): a phylogenetic perspective. *Animal Behaviour* 59, 953–963.
- Joshi S. and Viraktamath C. A. (2004) The sugarcane woolly aphid, *Ceratovacuna lanigera* Zehntner (Hemiptera: Aphididae): its biology, pest status and control. *Current Science* 87, 307–316.

- Kaufmann T. (1996) Dynamics of sperm transfer, mixing and fertilization in *Cryptolaemus montrouzieri* (Coleoptera: Coccinellidae) in Kenya. *Annals of The Entomological Society of America* 89, 238–242.
- Lloyd J. E. (1966) Signals and mating behaviour in several fireflies (Coleoptera: Lampyridae). *Coleopterist's Bulletin* 20, 84–90.
- Maisin N., Hassan S. T. S., Hussein M. Y. and Sajap A. S. (1997) Mating behaviour of *Menochilus sexmaculatus* Fabr. (Coleoptera: Coccinellidae). *Malaysian Applied Biology* 26, 57–61.
- Majerus M. E. N. (1994) Female promiscuity maintains high fertility in ladybirds (Coleoptera: Coccinellidae). *Entomologist's Monthly Magazine* 130, 205–209.
- Majerus M., O'Donald P. and Weir J. (1982) Evidence for preferential mating in *Adalia bipunctata*. *Heredity* 49, 37–49.
- Miller G. (2003) Fear of fitness indicators: how to deal with our ideological anxieties about the role of sexual selection in the origins of human culture, pp. 65–79. In *Being Human: Proceedings of a Conference Sponsored* by the Royal Society of New Zealand (Miscellaneous series 63). Royal Society of New Zealand, Wellington.
- Obata S. (1987) Mating behaviour and sperm transfer in ladybeetle, *Harmonia axyridis* Pallas (Coleoptera: Coccinellidae). *Applied Entomology and Zoology* 22, 434–442.
- Obata S. (1988a) Mating behaviour and sperm transfer in the ladybird beetle, *Harmonia axyridis* Pallas (Coleoptera: Coccinellidae), pp. 39–42. In *Ecology and Effectiveness of Aphidophaga* (edited by E. Niemczyk and A. F. G. Dixon). SPB Academic Publishing, The Hague.
- Obata S. (1988b) Mating refusal and its significance in females of the ladybird beetle, *Harmonia axyridis*. *Physiological Entomology* 13, 193–199.
- Obata S. and Johki Y. (1991) Comparative study on copulatory behaviour in four species of aphidophagous ladybird beetles, pp. 207–212. In Proceedings of 4th Meeting of the IOBC W.G. Ecology of Aphidophaga.
- Omkar (2004) Reproductive behaviour of two aphidophagous ladybird beetles, *Cheilomenes sexmaculata* and *Coccinella transversalis*. *Entomolgica Sinica* 11, 47–60.
- Omkar and James B. E. (2005) Reproductive behaviour of an aphidophagous ladybeetle, *Coccinella septempunctata*. *International Journal of Tropical Insect Science* 25, 96–102.
- Omkar and Pathak S. (2006) Effect of different photoperiods and wavelengths of light on the life-history traits of an aphidophagous ladybird, *Coelophora saucia* (Mulsant). *Journal of Applied Entomology* 130, 45–50.
- Omkar and Pervez A. (2005) Mating behaviour of an aphidophagous ladybird beetle, *Propylea dissecta* (Mulsant). *Insect Science* 12, 37–44.
- Omkar, Pervez A. and Singh S. K. (2005) Development and immature survival of two aphidophagous ladybirds, *Coelophora biplagiata* and *Micraspis discolor*. *Insect Science* 12, 375–379.

- Omkar, Singh K. and Pervez A. (2006) Influence of mating duration on fecundity and fertility in two aphidophagous ladybirds. *Journal of Applied Entomology* 130, 103–107.
- Omkar and Srivastava S. (2002) Reproductive behaviour of an aphidophagous ladybeetle, *Coccinella septempunctata* Linnaeus. *European Journal of Entomology* 99, 465–470.
- Osawa N. and Nishida T. (1992) Seasonal variation in elytral colour polymorphism in *Harmonia axyridis* (the ladybird beetle): the role of non-random mating. *Heredity* 69, 297–307.
- Parker G. A. (1970) Sperm competition and its evolutionary consequences in the insects. *Biological Review* 45, 525–567.
- Pathak S. (2008) *Life Attributes of an Aphidophagous Ladybird* Coelophora saucia (*Mulsant*). Department of Zoology, University of Lucknow, Lucknow. 223 pp.
- Perry J. C. and Rowe L. (2008) Neither mating rate nor spermatophore feeding influences longevity in a ladybird beetle. *Ethology* 114, 504–511.
- Pervez A., Omkar and Richmond A. S. (2004) The influence of age on reproductive performance of the predatory ladybird beetle, *Propylea dissecta. Journal of Insect Science* 4, 1–8.
- Richards A. M. (1980) Sexual selection, guarding and sexual conflict in a species of Coccinellidae (Coleoptera). *Journal of Australian Entomological Society* 19, 26.

- Rowe L. and Arnqvist G. (2002) Sexually antagonistic coevolution in a mating system: combining experimental and comparative approaches to address evolutionary processes. *Evolution* 56, 754–767.
- Saharia D. (1980) Natural regulation of population of *Aphis craccivora* Koch on cowpea. *Journal of Research Assam Agriculture University* 1, 171–176.
- Singh S. K. and Tripathi G. M. (2008) Record of sugarcane woolly aphid, *Ceratovacuna lanigera* Zehntner (Homoptera: Aphididae) and its natural enemies in Uttar Pradesh and Uttaranchal. *Resistant Pest Management Newsletter* 18, 40–41.
- Srivastava S. and Omkar (2004) Age-specific mating and reproductive senescence in the seven-spotted ladybird, *Coccinella septempunctata*. *Journal of Applied Entomology* 128, 452–458.
- Thornhill R. and Alcock J. (1983) The Evolution of Insect Mating Systems. Harvard University Press, Cambridge, Massachusetts. 547 pp.
- Ueno H. (1994) Interspecific variation of P2 value in a coccinellid beetle, *Harmonia axyridis*. *Journal of Ethology* 12, 169–174.
- Wang S., Michaud J. P., Zhang R., Zhang F. and Liu S. (2009) Seasonal cycles of assortative mating and reproductive behaviour in polymorphic populations of *Harmonia axyridis* in China. *Ecological Entomology* 34, 483–494.
- Wickman Per-Olof and Rutowski R. L. (1999) The evolution of mating dispersion in insects. *Oikos* 84, 463–472.