INFLUENCE OF TEMPERATURE ON CERTAIN BIOLOGICAL ATTRIBUTES OF A LADYBEETLE COCCINELLA SEPTEMPUNCTATA LINNAEUS

Shefali Srivastava and Omkar'

Ladybird Research Laboratory, Department Of Zoology, University of Lucknow, Lucknow-226007, India

(Received Feb. 10, 2003; accepted Jul. 2, 2003)

Abstract Influence of temperature on certain biological attributes of an aphidophagous ladybeetle, Coccinella septempunctata Linnaeus, feeding on mustard aphid, Lipaphis erysimi (Kaltenbach), at five different temperatures, viz. 20, 25, 27, 30 and 35 % was investigated. Its developmental period was shortest (11.7 ± 0.09 days) at 35 % and longest (20.6 ± 0.35 days) at 20 %. Developmental rate increased with increase in temperature. Hatching percent, larval survival, adult emergence and growth index were maximum at 30 % and minimum at 20 %. Oviposition period and fecundity were highest at 30 % and lowest at 20 %. A positive linear relationship exists between temperature and developmental rate and negative correlation between the duration of immature life stages and temperature. The proportion of developmental period allocated to each immature stage was found to be similar at each temperature regime. Thus, 30 % was found as the most suitable for *C*. septempunctata amongst the five temperatures tested.

Key words Coccinellidae, ladybeetle, aphids, temperature, biocontrol

1 INTRODUCTION

Abiotic factors viz., temperature, humidity and photoperiod are the most important factors, which influence the growth and development of the ladybeetles (Ferran and Larraque 1980). Reproduction in ladybeetles is a crucial factor because slight deviation in temperature affects the reproductive period and performance of the ladybeetles (Ponsonby and Copland 1998). It also governs the ability of ladybeetles to successfully invade new habitats (Phoofolo and Obrycki 2000).

Ladybeetles (Coccinellidae: Coleoptera) are important biocontrol agents, since majority of them are predaceous on several groups of insect pests, such as, aphids, coccids, adelgids and aleyrodids. For the biocontrol of aphid pests, it is desirable to maintain the population of ladybeetles at a level, which may keep the pest population below the eco-

nomic injury level. Amongst coccinellids, Coccinella septempunctata Linnaeus, is one the most common, locally abundant and potent predator (Omkar and Srivastava 2001). In developing a reasonable management system for the aphid pests, attention must be paid to the factors responsible for the seasonal variation of C. septempunctata populations. Studies on the influence of temperature, relative humidity and photoperiodicity on the rate of development of C. septempunctata were made by Hodek (1958) and on the reproductive rate and longevity by Ruzicka et al. (1981). Few other studies on the temperature dependent feeding and development of C. septempunctata were performed by Ives (1981), Butler (1982) and Baumgartner et al. (1987). Experiments were performed to examine the temperature dependent pre adult development, immature survival and reproduction of C. septempunctata at five constant temperatures. The temper-

[•] Address for Correspondence: Dr. Omkar, Reader, Ladybird Research Laboratory, Department of Zoology, University of Lucknow, Lucknow-226007, India, Ph. No. 0091- 0522-2320080, E-mail: omkaar55@hotmail.com

ature relationships will be helpful in identifying the optimal temperature for its propagation in the laboratory and will also be helpful in predicting the development of C. septempunctata in the field. The response of C. septempunctata to temperature may also provide some evidence to aid in the evaluation of relative competitiveness and adaptability to local

2 MATERIALS AND METHODS

2.1 Laboratory maintenance

Adults of C. septempunctata were collected from the mustard crop fields (*Brassica campestris*) adjoining the city of Lucknow, India, infested with mustard aphid, *Lipaphis erysimi* and brought to the laboratory where the stock culture was maintained at (25 ± 20) °C temperature and (60 ± 5) % R.H. Mating pairs were kept in glass beakers (11.0 cm height and 7.00 cm diameter) covered with fine muslin cloths fastened with rubber bands. The ladybeetles were fed on *L. erysimi* on mustard twigs. The left over aphids and dried twigs were replaced daily with fresh ones to avoid contamination. The eggs were collected daily.

2.2 Experimental design

2.2.1 Pre-adult development and immature survival Fifty eggs were selected from the laboratory maintained stock and kept in Environmental Test Chamber at 20°C temperature in a Petri dish (2.0 cm height and 9.0 cm diameter). The incubation period was recorded after hatching of grubs from the eggs. First instars were transferred from Petri dishes to glass beakers using soft camel hairbrush and provided with aphids. The leftover aphids along with dried host plant twigs were replaced with fresh ones daily. The cast exuviae were noted and removed daily to record the number of moults and number of larvae surviving at each stage. When fourth instar changed into prepupa i.e. it stopped feeding, adhered to leaf surface, and its black colour changed to yellow. This period was recorded as prepupal period. Thereafter, the yellow coloured pre-pupa started developing black. The time duration from this event till the adult emergence was recorded as pupal period. Number of adults emerged from the pupae were also recorded.

The percent immature survival, adult emergence, development rate and Howe's growth index was calculated.

Howe's Growth Index (HGI) = $\log e \text{ N/AV}$, where N = Percent adult emergence, AV = Average developmental period which included larval and pupal periods.

To obtain the desired information at each temperature regime, aphid species along with host plant twigs were supplied during the entire life span and humidity was kept constant (*i*. *e*. $60\% \pm 5\%$). The experiment was repeated at temperatures, 25, 27, 30 and 35°C and the observations were made in ten replicates.

2.2.2 Reproduction Reproductive response of the ladybeetle in terms of oviposition period, fecundity and hatching percentage was recorded at different temperatures. Newly emerged mating pairs along with host plant twigs were kept in the Environmental Test Chamber at 20°C and relative humidity, $60\% \pm 5\%$. Open ends of beakers were covered with the help of fine muslin cloth and rubber bands.

The oviposition period (the period from first to last day of oviposition), fecundity (egg laying during the entire life span) and hatching percent was recorded. Similar experiments were designed at temperatures, 25, 27, 30 and 35 °C in a new set up and the observations were made in ten replicates.

2.3 Data Analysis

The data of the above experiments were subjected to one-way ANOVA and Bonferroni test for the comparison of means. Linear regression analysis was applied to determine the relation between: (1) duration of different immature stages of C. septempunctata and temperatures (2) temperature and fecundity, and (3) temperature and development rate following the statistical package, Statistix 4. 1 (1994) on PC.

3 RESULTS

3.1 Pre- adult development and immature survival

climates.

Table 1 revealed that the incubation period was lowest $(2.1 \pm 0.01 \text{ days})$ at 35 °C and highest $(4.2 \pm 0.14 \text{ days})$ at 20 °C (F = 97.33; P <0.001; df = 4, 45). The duration of first (F =96.16; P < 0.001; df = 4, 45), second (F =30.91; P < 0.001; df = 4, 45), third (F = 46. 45; P < 0.001; df = 4, 45) and fourth instars (F = 84.72; P < 0.001; df = 4, 45) differed significantly at different temperatures. Total larval duration was shortest (6.7 ± 0.04 days) at 35°C and longest (11.9 \pm 0.24 days) at 20°C (F = 180.25; P < 0.001; df = 4, 45).

 Table 1
 Duration (in days) of different life stages of C. septempunctata at different temperatures.

 Table 1
 Duration (in days) of different life stages of C.

 Table 2
 Table 3

Temp. (in °C)	20°C	25°C	27 °C	30 °C	35 °C	F-value
Incubation period	4.2 ± 0.14^{a}	3.1 ± 0.06^{b}	$2.7 \pm 0.07^{\circ}$	2.4 ± 0.07^{cd}	2.1 ± 0.01^{de}	97.33*
First instar	3.1 ± 0.10^{a}	2.8 ± 0.06^{b}	$2.4 \pm 0.04^{\circ}$	1.9 ± 0.07^{d}	$1.5 \pm 0.04^{\circ}$	96.16*
Second instar	$2.0 \pm 0.06^{*}$	1.9 ± 0.06^{ab}	$1.6 \pm 0.03^{\circ}$	1.5 ± 0.07^{cd}	1.3 ± 0.02^{d}	30.91*
Third instar	2.8 ± 0.10^{a}	2.5 ± 0.09^{b}	$2.2\pm0.02^{\rm bc}$	2.0 ± 0.05^{cd}	$1.6 \pm 0.03^{\circ}$	46.45*
Fourth instar	4.0 ± 0.09^{a}	3.5 ± 0.07^{b}	$3.0 \pm 0.04^{\circ}$	2.9 ± 0.08^{cd}	$2.3 \pm 0.04^{\circ}$	84.72*
Total larval period	11.9 ± 0.24^{a}	10.6 ± 0.18^{b}	$9.2 \pm 0.04^{\circ}$	8.3 ± 0.13^{d}	$6.7 \pm 0.04^{\circ}$	180.25 *
Prepupal period	1.0 ± 0.04^{a}	0.8 ± 0.04^{b}	0.8 ± 0.02^{bc}	0.6 ± 0.03^{cd}	$0.6 \pm 0.02^{\rm de}$	23.21*
Pupal period	3.5 ± 0.10^{a}	2.9 ± 0.05^{b}	$2.6 \pm 0.03^{\circ}$	2.4 ± 0.04^{cd}	$2.4\pm0.04^{\rm de}$	57.70*
Total pupal period	4.5 ± 0.12^{a}	3.7 ± 0.08^{b}	$3.4 \pm 0.04^{\circ}$	3.0 ± 0.06^{d}	$2.9 \pm 0.06^{\circ}$	66.23*
Complete Development period	20.6 ± 0.35^{a}	17.4 ± 0.17^{b}	$15.3 \pm 0.06^{\circ}$	13.7 ± 0.15^{d}	$11.7 \pm 0.09^{\circ}$	313.96*

Values are Mean \pm S.E.

Means followed by the same alphabetical letters in a column are not significantly different.

• Significant at P < 0.001; df = 4, 45.

The prepupal (F = 23.21; P < 0.001; df = 4, 45), pupal (F = 57.70; P < 0.001; df = 4, 45) and total pupal periods (F = 66.23; P < 0.001; df = 4, 45) of C. septempunctata were significantly different at different temperatures. The complete developmental period was shortest (11.7)

 ± 0.09 days) at 35°C and longest (20.6 ± 0.35 days) at 20°C (F = 313.96; P < 0.001; df = 4, 45). The proportion of developmental period allocated to each immature stage was found approximately similar at each temperature regime. Table 2 reveals that the ratio of time spent in each instar in

Table 2Regression equations at different durations (days) of immature stages predicting development of various life stages ofC. septempunctata at different temperatures.

Duration of developmental stages	Regression equations	r ²	
Incubation period	Y = 6.6809 - 0.1393 X	0.8129; <i>P</i> < 0.001	
First instar	Y = 5.3662 - 0.1109 X	0.8622; P < 0.001	
Second instar	Y = 3.0187 - 0.0500 X	0.6933; P < 0.001	
Third instar	Y = 4.4909 - 0.8230X	0.8026; P < 0.001	
Fourth instar	Y = 6.1941 - 0.1115X	0.8521; P < 0.001	
Total larval period	Y = 19.0700 - 0.3547 X	0.9271; P < 0.001	
Prepupal period	Y = 1.5823 - 0.0299 X	0.6781; P < 0.001	
Pupal period	Y = 4.8374 - 0.0763 X	0.7349; P < 0.001	
Total pupal period	Y = 6.4198 - 0.1061 X	0.7652; P < 0.001	
Complete development	Y = 32.1710 - 0.6002 X	0.9403; P < 0.001	

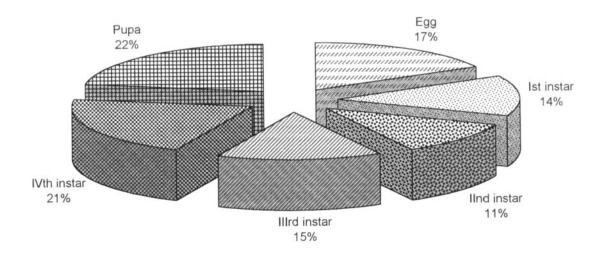


Fig.1 Mean developmental period (days) as a percentage of total development of the various immature stages of C. septempunctata at 30 °C temperature (n = 10).

relation to total larval period was nearly same at each temperature regime. Figure1 exhibits the developmental period of each stage at 30°C. Fourth instar had comparatively longer developmental period among the instars; second instar had shortest developmental period in comparison to other instars.

Developmental time was inversely correlated with temperature in the range of 20-35 °C (Table-

3). Developmental rate of C. septempunctata increased from 0.05 to 0.09 as temperature increased from $20-35^{\circ}$ °C. Thus, increase in temperature increased the rate of development of C. septempunctata and a positive linear relationship Y = 0.1104 + 6.98E - 03X exists between temperature and developmental rate (Fig. 2).

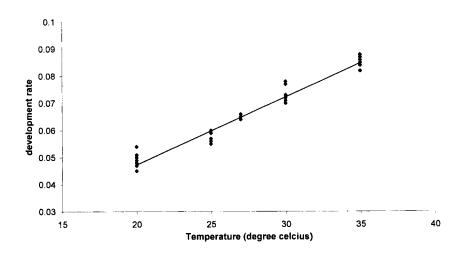


Fig.2 Best fit line for the effect of temperature on the development rate of *Coccinella septempunctata*, when the immature predatory stages were fed on apphid, *L*. erysimi

Temperature	Ratio of time spent in first, second, third and fourth instar to the total larval period
20 °C	0.25: 0.17: 0.24: 0.34: 1
25 °C	0.23: 0.18: 0.23: 0.33: 1
27 °C	0.26: 0.17: 0.24: 0.32: 1
30°C	0.23: 0.18: 0.24: 0.35: 1
2500	0.00 0.10 0.05 0.05 1
35 °C	0.22: 0.19: 0.25: 0.35: 1

Table 3Ratio of time spent in each instar in relation tototal larval period at different temperatures.

Table 4 shows the effect of temperature on percent immature survival and percent emergence of *C*. septempunctata. Percent larval survival increased from 47.9 \pm 0.94 to 68.9 \pm 0.57 when temperature increased from 20°C to 30°C and further decreased (61.5 \pm 0.54) at 35°C. Percent adult emergence from the pupae increased from 37. 5 ± 1.51 to 77.3 ± 2.22 when temperature increased from 20–30°C and further decreased (66. 9 ± 2.89) at 35°C. Growth index increased from 4. 90 ± 0.29 to 15.34 \pm 0.49 when temperature increased from 20 to 30°C and again decreased to 14.

71 ± 0.19 at temperature 35°C.

3.2 Reproduction

The oviposition period of C. septempunctata increased from 24.3 ± 1.30 to 48.6 ± 1.28 days with an increase from 20 to 30° C, which decreased $(34.2 \pm 1.35 \text{ days})$ when temperature increased upto $35^{\circ}C$ (F = 53.79; P < 001; df = 4, 45). The fecundity increased from 449.6 ± 7.23 to 1312.4 ± 19.70 eggs when temperature increased from 20 to 30°C but decreased (763.4 \pm 23.04 eggs) at 35° . Figure 3 exhibits the best-fit line for predicting effect of temperature on the fecundity of C. septempunctata. ANOVA revealed that the fecundity of C. septempunctata varied significantly (F = 334.00; P < 0.001; df = 4, 45) at different temperatures. The single polynomial regression analysis of fecundity of ladybeetle at different temperatures yielded the regression equation Y = -83.418+32.706X. The hatching percent of eggs was highest (93.7) at 30°C and lowest (64.5) at 20°C.

Table 4 Growth and development of C. septempunctata at different temperatures.

Temperature regimes	Percent Hatching	Percent larval survival	Percent emergence	Growth index	Oviposition period (days)	Fecundity (eggs)
20°C	64.5	47.9 ± 0.94	37.5 ± 1.51	4.90 ± 0.29	24.3 ± 1.30	449.6 ± 7.23
25 °C	76.5	53.6 ± 1.28	47.8±0.64	7.47 ± 0.12	28.7 ± 0.89	588.5 ± 13.20
27 °C	87.0	54.8 ± 1.42	75.4 ± 2.59	13.38 ± 0.48	38.4 ± 1.57	949.7 ± 23.45
30 °C	93.7	68.9 ± 0.57	77.3 ± 2.22	15.34 ± 0.49	48.6±1.28	1312.4 ± 19.70
35 °C	83.5	61.5 ± 0.54	66.9 ± 2.89	14.71 ± 0.19	34.2 ± 1.35	763.4 ± 23.04
F-value		64.65*	71.05°		53.79*	334.00*

Values are Mean \pm S.E,

* Significant at the level of P < 0.001; df = 4, 45.

4 DISCUSSION

4.1 Pre- adult development and immature survival

The results reveal that exposure to higher temperature increased the development rate. Consequently, developmental period of life stages decreased. Development of immature stages of ladybeetle, *C*. septempunctata was fastest at 35°C and slowest at 20°C. Shortest incubation period of eggs of C. septempunctata appeared to be due to elevated developmental rate of the embryos. Temperature also influenced the larval development of C. septempunctata; possibly by enhancing the metabolic rate of larvae at higher temperatures. Increased larval voracity, on account of high metabolic rate leads to an increased supply of nutrients ultimately resulting in rapid development (Ponsonby and Copland 1996, Omkar and Pervez, unpubl. data). Developmental

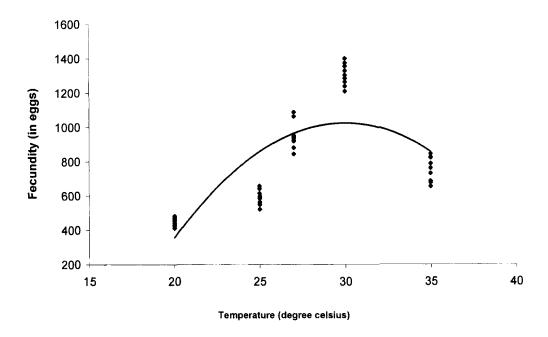


Fig.3 Best fit line for predicting effect of temperature on the fecundity of C. septempunctata when fed on aphid, L. erysimi.

rate of ladybeetle is dependent on ambient temperature. The increased temperature resulted in an increase in developmental rate. There is a linear relationship between the temperature and the rate of development of the ladybeetle.

Although development rate increased with increase in temperature but the ratio of time spent by the different immature stages did not alter with increase in temperature. The finding suggests the presence of an innate ratio between successive developmental periods of immature life stages. Temperature merely increases the metabolic rate and shortens the period of development, but no significant effect was visible in terms of the relative maturation time of different immature life stages. Similar findings were also recorded in *Chilocorus nigritus* (Fabricius) (Ponsonby and Copland 1996).

The first instar had a developmental period shorter only to the fourth instar; while second instar had shortest developmental period in comparison to other instars. An inverse relationship exists between temperature and larval period. Similar observations were also reported on other ladybeetles, *viz*. *Hippodamia convergens* Guerin (Obrycki and Tauber 1982), Hippodamia parenthesis (Say) (Orr and Obrycki 1990) and Cheilomenes sexmaculata (Fabricius) (Ali Khan and Yousuf 1986). The pupal period also decreased with the increase in temperature, as also recorded by Butler (1982), Baumgartner et al. (1987), Sakurai et al., (1991) and Singh et al. (1994).

Egg viability increased with temperature upto 30°C beyond which it decreased. At high temperature (35°) the unhatched eggs, turned flaccid, wrinkled and gave a burnt look; possibly some of the egg contents get denatured at 35°C. Egg viability was significantly low at 20°C as compared to 30° and may possibly be attributed to (i) increased sperm mortality in the spermathecae, or (ii) inhibition of spermatogenesis by low temperature (Ponsonby and Copland 1998). The egg viabilities at cyclic $(14-30^{\circ})$ and constant (20°) temperatures are known to be almost similar (Ponsonby and Copland 1998), implying that exposure to low temperature may be the cause of lowered fertility. The significant increase in the egg viability at 30° , increased development rate and increased survival indicates that this temperature is the optimum for progeny survival and development.

Temperatures 20°C and below are not deemed suitable for larval survival, as larval survival was 45% at 20°C. High larval mortality at low temperatures is also supported by earlier work on Scymnus frontalis (Naranjo et al., 1990) and H. convergens (Miller 1992). The increase in larval mortality at 35 $^{\circ}$ suggests that extremely high temperature is deleterious for the larvae. The internal body temperature may possibly approach lethal point at 35° C. The first instar suffered the highest mortality amongst the immature stages and the pupae had the highest survival followed by the fourth instar. The higher mortality at lower instars can be attributed to their thinner and softer cuticle, while in later instars the cuticle is thick due to which mortality reduced. Thus, thicker cuticle and thick pupal case provide protection from unfavourable abiotic conditions. Similar findings were reported in case of C. nigritus (Ponsonby and Copland 1996).

The decrease in larval survival at 35°C suggested that larvae were struggling to withstand the imposed stress. At 35 °C food also became a limiting factor as most of the aphids became alate and a few of them even died. The alate aphids appeared to be distasteful to the coccinellid larvae. The percent adult emergence improved with the increase in temperature from 20 to 30°C; but decreased at 35℃. Thus, the optimum temperature for the eclosion of adult C. septempunctata was recorded as 30℃. Similar findings that increase in larval survival with the increase in temperature were also recorded in C. sexmaculata (Alikhan and Yousuf 1986), H. convergens (Rodriguez and Miller 1995) and Cryptolaemus montrouzieri (Jalali et al. 1999). The growth index of the ladybeetle was shortest at 20° C and highest at 30° C suggests that the slow rate of metabolic activity at low temperature is responsible for the prolonged period of development of C. septempunctata at 20° C.

4.2 Reproduction

The oviposition period increased with tempera-

191

ture upto 30 °C but later decreased at 35 °C. The rapid maturation of the gonads due to increased metabolic activities at higher temperature is probably responsible for the expedited oviposition upto 30°℃. The lower extreme of temperature reduced the reproductive output and rate to some extent by slowing down the metabolic activities (Rhamhalinghan 1986). The fecundity was highest at 30° C and lowest at 20°C. The fecundity followed the same pathway as other parameters. The increased feeding activity at 30° may also be responsible for early ovariole ripening. Reduction in the feeding rate at low temperature might be a cause as reproductive numerical response is directly proportional to prey consumption (Ofuya and Akingbohungbe 1988). The increased fecundity with increase in temperature in ladybeetles was also reported in C. septempunctata, Adalia bipunctata (Linnaeus), H. convergens, Coccinella californica Mannerheim, Coccinella undecimpunctata Linnaeus, Cycloneda polita Casey and Coccinella trifasciata Linnaeus (Frazer and Mcgregor 1992), C. sexmaculata (Ali Khan and Yousuf 1986), C. montrouzieri (Jalali et al. 1999) and Micraspis discolor (Fabricius) (Omkar and Pervez 2002).

Thus, it can be inferred that low temperature limits reduce the ability of life to persist for a variety of reasons among which are the inability to support the energy transformation at the minimal level and cessation of some vital reactions. At high temperature $(35^{\circ}C)$ although the faster preimaginal development of *C*. septempunctata took place but it proved lethal for immature survival etc. and percent viability, larval survival, adult emergence, oviposition period and fecundity was maximum at $30^{\circ}C$. Thus, the present study identifies $30^{\circ}C$, to be the optimum for effective mass rearing of the predator.

Acknowledgements Authors are thankful to Prof. K. C. Pandey, Head of the department, Department of Zoology, University of Lucknow, Lucknow for encouragements and Indian Council of Agricultural Research and Council of Scientific and Industrial Research, New Delhi for financial assistance.

References

- Ali Khan, M. A. and M. Yousuf 1986 Temperature and food requirements of *Cheilomenes sexmaculata* (Coleoptera: Coccinellidae). *Environ*. *Entomol*. 15: 800-802.
- Baumgartner, J.U., M. Bieri and V. Delucchi 1987
 Growth and development of immature stages of *Propylea* 14-*punctata* L. and *Coccinella* 7-*punctata* L.
 (Col.: Coccinellidae) stimulated by the metabolic pool model. *Entomophaga* 32: 415-423.
- Butler, G. D 1982 Development time of Coccinella septempunctata in relation to constant temperatures (Coleoptera: Coccinellidae). Entomophaga 27: 349-353.
- Frazer, B.D. and R. R. Mcgregor 1992 Temperature dependent survival and hatching rate of eggs of seven species of Coccinellidae. Can. Entomol. 124: 305-312.
- Hodek, I. 1958 Influence of temperature, rel. humidity and photoperiodicity on the speed of development of Coccinella 7-punctata L. Zool. Listy 6: 3-11.
- Ives, P. M. 1981 Feeding and egg production of two species of coccinellids in the laboratory. Can. Entomol. 113: 999-1005.
- Jalali, S. K., S. P. Singh and S. R. Biswas 1999 Effect of temperature and female age on the development and progeny production of *Cryptolaemus montrouzieri* Mulsant (Coleoptera: Coccinellidae). *Entomon* 24: 293-296.
- Miller, J. C. 1992 Temperature-dependent development of the convergent lady beetle (Coleoptera: Coccinellidae). Environ. Entomol. 21: 1139-1142.
- Miller, J. C. and M. L. Lamana 1995 Assessment of temperature dependent development in the general population and among isofemale lines of *Coccinella trifasciata* (Col.: Coccinellidae). *Entomophaga* 40: 1480-1484.
- Naranjo, S. E., R.L. Gibson and D. D. Walgenbach 1990 Development, survival and reproduction of *Scymnus frontalis* (Coleoptera: Coccinellidae), an imported predator of Russian wheat aphid, at four

fluctuating temperatures. Ann. Entomol. Soc. Amer. 83: 527-531.

- Obrycki, J. J. and M. J. Tauber 1981 Phenology of three coccinellid species: Thermal requirements for development. Ann. Entomol. Soc. Amer. 74: 31-36.
- Obrycki, J.J. and M.J. Tauber 1982 Thermal requirements for development of *Hippodamia convergens* (Coleoptera: Coccinellidae). Ann. Entomol. Soc. Amer. 75: 678-683.
- Ofuya, T. I. and A. E. Akingbohungbe 1988 Functional and numerical responses of *Cheilomenes lunata* (Fabricius) (Coleoptera: Coccinellidae) feeding on Cowpea aphid, *Aphis craccivora* Koch (Homoptera: Aphididae). *Insects Sci. Applic.* 9: 543-546.
- Omkar and S. Srivastava 2001 Comparative predatory potential of a ladybird beetle, Coccinella septempunctata Linnaeus on six prey species. Biol. Mem. 27: 59-63.
- Omkar and A. Pervez 2002 Influence of temperature on the age-specific fecundity of a ladybeetle, *Micraspis discolor* (Fabricius). *Insect Sci*. *Applic*. 22: 61-65.
- Orr, C. J. and J. J. Obrycki 1990 Thermal and dietary requirements for the development of *Hippodamia* parenthesis (Coleoptera: Coccinellidae). Environ. Entomol. 19: 1523-1527.
- Phoofolo, M. W. and J. J. Obrycki 2000 Demographic analysis of reproduction in Nearctic and Palearctic populations of Coccinella septempunctata and Propylea quatuordecimpunctata. BioControl 145: 25-43.
- Ponsonby, D. J. and M. J. W. Copland 1996 Effect of temperature on development and immature survival in the scale insect predator, *Chilocorus nigritus* (F.) (Coleoptera: Coccinellidae). *Biocontrol Sci. & Tech.* 6: 101-109.
- Ponsonby, D. J. and M. J. W. Copland 1998 Environmental influences on fecundity, egg viability and egg cannibalism in the scale insect predator, *Chilocorus nigritus*. *BioControl* 43: 39-52.
- Rhamhalinghan, M. 1986 Seasonal variation in ovariole numbers/ ovary in Coccinella septempunctata L. (Coleoptera: Coccinellidae). Proc. Indian Natn. Sci. Acad. 52: 619-623.
- Rodriguez, S. C. and J. C. Miller 1995 Life-history traits in *Hippodamia convergens* (Coleoptera: Coccinellidae) after selection for fast development. *Bi*-

ol. Cont. 5: 389-396.

- Ruzicka, Z., G. Iperti and I. Hodek 1981 Reproductive rate and longevity in Semiadalia undecimnotata and Coccinella septempunctata (Coccinellidae: Col.). Vest. Cesk. Spol. Zool. 45: 115-128.
- Singh, V. S., R. R. Yadav and R. Singh 1994 Post embryonic development, survival rate and predation potential of *Coccinella septempunctata* Linn. in rela-

tion to the mustard aphid (Lipaphis erysimi Kalt.) J. Ent. Res. 18: 5-10.

Sakurai, H., S. Takeda and K. Morikawa 1991 Digestive function during dormancy of the ladybird beetle *Coccinella septempunctata brucki*. In: Polgar L., Chambers R. J., Dixon, A. F. G., Hodek, I. (eds.): Behaviour and Impact of Aphidophaga, SPB Acad. Publ. The Hague. Pp. 255-258.

温度对七星瓢虫一些生物学特性的影响

Shefali Srivastava and Omkar

Ladybird Research Laboratory, Department of Zoology, University of Luckow Lucknnw 226007, India

对七星瓢虫 Coccinell septempunctata Linnaeus 在 20,25,27,30 及 35℃不同温度下取食萝卜蚜 Lipaphis erysimi (Kaltenbach)时的生物学特性进行了研究。七星瓢虫的发育历期最短为 35℃下(11.7±0.09)天,而最长为 20℃ 下(20.6±30.35)天。发育率随着温度的增加而增加。孵化比例、幼虫存活、成充羽化和生长指数均在 30℃时达 到最大,而在 20℃最小。产卵期和繁殖力在 30℃达到最大值,而在 20℃时最低。温度与发育速率间关系为正 相关而与未成熟阶段历期为负相关。发育历期在每个未成熟阶段的比例与在每个温度条件下是相似的。因 此,可以认为在所测定的 5 个温度中,30℃是七星瓢虫最适温度。

关键词 飘虫科 瓢虫 蚜虫 温度 生物防治